# Efficient Point-to-Subspace Query in $\ell^1$ with Application to Robust Object Instance Recognition

Ju Sun\*, Yuqian Zhang<sup>†</sup>, and John Wright<sup>‡</sup>

Abstract. Motivated by vision tasks such as robust face and object recognition, we consider the following general problem: given a collection of low-dimensional linear subspaces in a high-dimensional ambient (image) space, and a query point (image), efficiently determine the nearest subspace to the query in ℓ¹ distance. In contrast to the naive exhaustive search which entails large-scale linear programs, we show that the computational burden can be cut down significantly by a simple two-stage algorithm: (1) projecting the query and data-base subspaces into lower-dimensional space by random Cauchy matrix, and solving small-scale distance evaluations (linear programs) in the projection space to locate candidate nearest; (2) with few candidates upon independent repetition of (1), getting back to the high-dimensional space and performing exhaustive search. To preserve the identity of the nearest subspace with nontrivial probability, the projection dimension typically is low-order polynomial of the subspace dimension multiplied by logarithm of number of the subspaces (Theorem 2.1). The reduced dimensionality and hence complexity renders the proposed algorithm particularly relevant to vision application such as robust face and object instance recognition that we investigate empirically.

Key words.  $\ell^1$  point-to-subspace distance, nearest subspace search, Cauchy projection, face recognition, subspace modeling

**AMS subject classifications.** 68U10, 68T45, 68W20, 68T10, 15B52

1. Introduction. Although visual data reside in very high-dimensional spaces, they often exhibit much lower-dimensional intrinsic structure. Modeling and exploiting this low-dimensional structure is a central goal in computer vision, with impact on applications from low-level tasks such as signal acquistion and denoising to higher-level tasks such as object detection and recognition.

In face and object recognition alone, many popular, effective techniques can be viewed as searching for the low-dimensional model which best matches the query (test) image. To each object  $\mathcal{O}$  of interest, we may associate a low-dimensional subset  $\mathcal{M} \subset \mathbb{R}^D$ , which approximates the set of images of  $\mathcal{O}$  that can be generated under different physical conditions – say, varying pose or illumination. Given n objects  $\mathcal{O}_i$ , the recognition problem becomes one of finding the nearest low-dimensional structure:  $\min_i d(\mathbf{q}, \mathcal{M}_i)$ , where  $\mathbf{q} \in \mathbb{R}^D$  is the test image, and  $d(\cdot, \cdot)$  is some metric.

This paradigm is broad enough to encompass very classical work in face recognition [33] and object instance recognition [28], as well as more recent developments [12, 6, 38]. In situations when sufficient training data are available to accurately fit the  $\mathcal{M}_i$ , it can achieve high recognition rates [35]. In applying it to a particular scenario, however, at least three

<sup>\*</sup>Department of Electrical Engineering, Columbia University, New York, USA (jusun@ee.columbia.edu). JS gratefully acknowledges support from the Wei Family Private Foundation. YZ and JW were partially supported by ONR N00014-13-1-0492 and Columbia University startup funding.

<sup>&</sup>lt;sup>†</sup>Department of Electrical Engineering, Columbia University, New York, USA (yz2409@columbia.edu).

<sup>&</sup>lt;sup>‡</sup>Department of Electrical Engineering, Columbia University, New York, USA (johnwright@ee.columbia.edu).

critical questions must be answered:

First, what is the most appropriate class of low-dimensional models  $\mathcal{M}_i$ ? The proper class of models may depend on the properties of the object  $\mathcal{O}$ , as well as the types of nusiance variations that may be encountered. For example, variations in illumination may be well-captured using low-dimensional linear models [20, 4], whereas variations in pose or alignment are highly nonlinear [16].

Second, how should we measure the distance between  $\mathbf{q}$  and  $\mathcal{M}_i$ ? Typically, one adopts a metric  $d(\cdot, \cdot)$  on  $\mathbb{R}^D$ , and then sets

$$d(\mathbf{q}, \mathcal{M}_i) = \min_{\mathbf{v} \in \mathcal{M}_i} d(\mathbf{q}, \mathbf{v}).$$

Here, again, the appropriate choice metric d depends on our prior knowledge. For example, if the observation  $\mathbf{q}$  is known to be perturbed by i.i.d. Gaussian noise, minimizing the  $\ell^2$  norm  $d(\mathbf{q}, \mathbf{v}) = \|\mathbf{q} - \mathbf{v}\|_2$  yields a maximum likelihood estimator. However, in practice other norms may be more appropriate: for example, in situations where the data may have errors due to occlusions, shadows, specularities, the  $\ell^1$  norm is a more robust alternative [38].

Finally, given an appropriate model and error distance, how can we efficiently determine the nearest model to a given input query? That is to say, we would like to solve

$$\min_{i} \min_{\mathbf{v} \in \mathcal{M}_{i}} d(\mathbf{q}, \mathbf{v}) \tag{1.1}$$

using computational resources that depend as gracefully as possible on the ambient dimension D (typically number of pixels in the image) and the number of models n. In practical applications, both of these quantities could be very large.

This paper. In this paper, we consider the case when the low-dimensional models  $\mathcal{M}_i$  are linear subspaces. As mentioned above, subspace models are well-justified for modeling illumination variations [20, 4] (say, in near-frontal face recognition), and also form a basic building block for modeling and computing with more general, nonlinear sets [31, 30].

Our methodology pertains to distances  $d(\mathbf{q}, \mathbf{v})$  induced by the  $\ell^p$  norm  $\|\mathbf{q} - \mathbf{v}\|_p$ , with  $p \in (0, 2]$ . We focus here on the  $\ell^1$  norm,  $\|\mathbf{q} - \mathbf{v}\|_1 = \sum_i |q_i - v_i|$ . The  $\ell^1$  norm is a natural and well-justified choice when the test image contains pixels that do not fit the model – say, due to moderate occlusion, cast shadows, or specularities [38]. For  $p \in (0, 2]$ , the  $\ell^p$  norm with p = 1 strikes a unique compromise between computational tractability (convexity) and robustness to gross errors.

With this choice of models and distance, at recognition time we are left with the following computational task:

Problem 1.1. Given n linear subspaces  $S_1, \ldots, S_n$  of dimension r and a query point  $\mathbf{q}$ , all in  $\mathbb{R}^D$ , determine the nearest  $S_i$  to  $\mathbf{q}$  in  $\ell^1$  norm.

This problem has a straightforward solution: solve a sequence of  $n \ell^1$  regression problems:

$$\min_{\mathbf{v} \in \mathcal{S}_i} \|\mathbf{q} - \mathbf{v}\|_1,\tag{1.2}$$

and choose the *i* with the smallest optimal objective value. The total cost is  $O(n \cdot T_{\ell^1}(D, r))$ , where  $T_{\ell^1}(D, r)$  is the time required to solve the linear program (1.2). For example, for

Sun, Zhang, and Wright 3

interior point methods [7], we have  $T_{\ell^1}(D,r) = O(D^{3.5})$ . There exist more scalable first-order methods [18, 5, 41, 39], which improve on the dependence on D at the expense of higher iteration complexity. The best known complexity guarantees for each of these methods are again superlinear in D, although linear runtimes may be achievable when the residual  $\mathbf{q} - \mathbf{v}_{\star}$  is very sparse [17] or the problem is otherwise well-structured [1]. Even in the best case, however, the aforementioned algorithms have complexity  $\Omega(nD)$ . When both terms are large, this dependence is prohibitive: Although Problem 1.1 is simple to state and easy to solve in polynomial time, achieving real-time performance or scaling massive databases of objects appears to require a more careful study.

In this paper, we present a very simple, practical approach to Problem 1.1, with much improved computational complexity, and reasonably strong theoretical guarantees. Rather than working directly in the high-dimensional space  $\mathbb{R}^D$ , we randomly embed the query  $\mathbf{q}$  and subspaces  $\mathcal{S}_i$  into  $\mathbb{R}^d$ , with  $d \ll D$ . The random embedding is given by a  $d \times D$  matrix  $\mathbf{P}$  whose entries are i.i.d. standard Cauchy random variables. That is to say, instead of solving (1.2), we solve

$$\min_{\mathbf{v} \in \mathcal{S}_i} \|\mathbf{P}\mathbf{q} - \mathbf{P}\mathbf{v}\|_1. \tag{1.3}$$

We prove that if the embedded dimension d is sufficiently large – say  $d = \text{poly}(r \log n)$ , then with constant probability the model  $S_i$  obtained from (1.3) is the same as the one obtained from the original optimization (1.2).

The required dimension d does not depend in any way on the ambient dimension D, and is often significantly smaller: e.g., d=25 vs. D=32,000 for one typical example of face recognition. The resulting (small)  $\ell^1$  regression problems can be solved very efficiently using customized interior point solvers (e.g., [27]). These methods are numerically reliable, and can yield a speedup of several folds over the naive approach (1.2).

The price paid for this improved computational profile is a small increase in the probability of failure of the recognition algorithm, due to the use of a randomized embedding. Our theory quantifies how large d needs to be to render this probability of error under control. Repeated trials with independent projections  $\mathbf{P}$  can then be used to make the probability of failure as small as desired. Because  $\ell^1$  regression is so much cheaper in the low-dimensional space  $\mathbb{R}^d$ , these repeated trials are affordable.

The end result is a simple, practical algorithm that guarantees to maintain the good properties of  $\ell^1$  regression, with substantially improved computational complexity. We demonstrate this on model problems in subspace-based face and object instance recognition. In addition to improved complexity in theory, we observe remarkable improvements on real data examples, suggesting that point-to-subspace query in  $\ell^1$  could become a practical strategy (or basic building block) for face and object recognition tasks involving large databases, or small databases under hard time constraints.

Relationship to existing work. Problem 1.1 is an example of a subspace search problem. For 0-dimensional affine subspaces in  $\ell^2$  (i.e., points), this problem coincides with the nearest neighbor problem. Its approximate version can be solved in time sublinear in n, the number

<sup>&</sup>lt;sup>1</sup>On a more technical level, when the  $S_i$  are fit to sample data, the aforementioned first-order methods may require tuning for optimal performance.

of points, using randomized techniques such as locality sensitive hashing [14]. When the dimension r is larger than zero, the problem becomes significantly more challenging. For the case of r = 1, sublinear time algorithms exist, although they are more complicated [2].

Recently two groups have proposed approaches to tackling larger r. Basri et. al. [3] lift subspaces into a higher dimensional vector space (identifying the subspace with its  $D \times D$  orthoprojector) and then apply point-based near neighbor search. Jain et. al. give several random hash functions for the case when the  $S_i$  are hyperplanes [23]. Both of these approaches pertain to  $\ell^2$  only. Both perform well on numerical examples, but have limitations in theory, as neither is known to yield an algorithm with provably sublinear complexity for all inputs. Results in theoretical computer science suggest that these limitations may be intrinsic to the problem: a sublinear time algorithm for approximate nearest hyperplane search would refute the strong version of the "exponential time hypothesis", which conjectures that general boolean satisfiability problems cannot be solved in time  $O(2^{cn})$  for any c < 1 [36].

The above algorithms exploit special properties of the  $\ell^2$  version of Problem 1.1, and do not apply to its  $\ell^1$  variant. However, the  $\ell^1$  variant retains the aforementioned difficulties, suggesting that an algorithm for  $\ell^1$  near subspace search with sublinear dependence on n is unlikely as well.<sup>2</sup> This motivates us to focus on ameliorating the dependence on D. Our approach is very simple and very natural: Cauchy projections are chosen because the Cauchy is the unique 1-stable distribution [34], a property which has been widely exploited in previous algorithmic work [14, 25, 32].

However, on a technical level, it is not obvious that Cauchy embedding should succeed for this problem. The Cauchy is a heavy tailed distribution, and because of this it does not yield embeddings that very tightly preserve distances between points, as in the Johnson-Lindenstrauss lemma. In fact, for  $\ell^1$ , there exist lower bounds showing that certain point sets in  $\ell^1$  cannot be embedded in significantly lower-dimensional spaces without incurring non-negligible distortion [8]. For a single subspace, embedding results exist – most notably due to Sohler and Woodruff [32], but the distortion incurred is so large as to render them inapplicable to Problem 1.1. Nevertheless, several elegant technical ideas in the proof of [32] turn out to be useful for analyzing Problem 1.1 as well.

The problem studied here is also related to recent work on sparse modeling and sparse error correction. Indeed, one of the strongest technical motivations for using the  $\ell^1$  norm is its provable good performance in sparse error correction [9, 37]. These results give conditions under which it is possible to recover a vector  $\mathbf{x}$  from grossly corrupted observations

$$q = v + e$$

with  $\mathbf{v} \in \mathcal{S}$  and the sparse error  $\mathbf{e}$  unknown. These results are quite strong: they imply exact recovery, even if the error  $\mathbf{e}$  has nonnegligible fractions of nonzero entries, of arbitrary size. For example, [9] proves that under technical conditions,  $\ell^1$  minimization

$$\min \|\mathbf{e}\|_1 \quad \text{s.t.} \quad \mathbf{q} - \mathbf{e} \in \mathcal{S} \tag{1.4}$$

<sup>&</sup>lt;sup>2</sup>Although it could be possible if we are willing to accept time and space complexity exponential in r or D, ala [26].

Sun, Zhang, and Wright

exactly recovers **e**. [37] presents similar theory for the case when S is union of subspaces solved by a variant of optimization in (1.4).

On the other hand, exact recovery may be stronger than what is needed for recognition. For recognition, as formulated in this work, we only need to know which subspace minimizes the distance  $d(\mathbf{q}, \mathcal{S}_i)$  – we do not need to precisely estimate the difference vector itself. The distinction is important: while [38] shows that significant dimensionality reduction is possible if there are no gross errors  $\mathbf{e}$ , when errors are present, the cardinality of the error vector gives a hard lower bound on the number of observations required for correct recovery. In contrast, for the simpler problem of finding the nearest model, it is possible to give an algorithm that uses very small d, and is agnostic to the properties of  $\mathbf{q}$  and  $\mathcal{S}_1 \dots \mathcal{S}_n$ .

To solve the component regression problem in projected space is also reminiscent of research on approximate  $\ell^1$  regression (see, e.g., [32, 11]). The purpose in that line of work is to efficiently obtain an  $\varepsilon$ -approximate solution to a single  $\ell^1$  regression: any  $\mathbf{x}$  such that

$$\|\mathbf{y} - \mathbf{A}\mathbf{x}\|_{\ell^1} \le (1 + \varepsilon) \min_{\mathbf{x}} \|\mathbf{y} - \mathbf{A}\mathbf{x}\|_{\ell^1}.$$

Our purpose here is quite different: for a bunch of  $\ell^1$  regression problems, instead of being concerned with quality of solving each individual problem, one only needs to ensure that the regression problem with the smallest objective value remains so after approximation. Moreover, state-of-the-art coreset-based approximation algorithms for  $\ell^1$  regression such as those in [13, 32, 11] depend heavily on obtaining some importance sampling measure (e.g.,  $\ell^1$  leverage score of an  $\ell^1$  well conditioned basis in [11]), which in turn depends on **A** and **y** simultaneously. In a database-query model that is common in recognition tasks, this complicated dependency directs lots of computation to query time. By comparison, considerable portion of computation (e.g., projection of the subspaces) in our framework can be performed during training, rendering the framework attractive when the recognition is under hard time constraint.

2. Our Algorithm and Main Results. The flow of our algorithm is summarized as follows.

**Input**: n subspaces  $S_1, \dots, S_n$  of dimension r and query  $\mathbf{q}$ 

Output: Identity of the closest subspace  $S_{\star}$  to q

**Preprocessing**: Generate  $\mathbf{P} \in \mathbb{R}^{d \times D}$  with i.i.d. Cauchy RV's  $(d \ll D)$  and Compute the projections  $\mathbf{P}\mathcal{S}_1, \dots, \mathbf{P}\mathcal{S}_n$ ; Repeat for independent repetitions of  $\mathbf{P}$ 

Candidates Search: Compute the projection  $\mathbf{Pq}$ , and Compute its  $\ell^1$  distance to each of  $\mathbf{PS}_i$ . Repeat for several versions of  $\mathbf{P}$ , and Locate candidate nearests

**Refined Scanning**: Scan the candidates in  $\mathbb{R}^D$  and Return  $\mathcal{S}_{\star}$ .

Our main theoretical result states that if d is chosen appropriately, with at least constant probability, the subspace  $S_{i_{\star}}$  selected will be the original closest subspace  $S_{\star}$ :

Theorem 2.1. Suppose we are given n linear subspaces  $\{S_1, \dots, S_n\}$  of dimension r in  $\mathbb{R}^D$  and any query point  $\mathbf{q}$ , and  $d_{\ell^1}(\mathbf{q}, S_1) \leq d_{\ell^1}(\mathbf{q}, S_i) / \eta$  for all  $i \in [n] \setminus \{1\}$  and some  $\eta > 1$ .

Then for any fixed  $\alpha < 1 - 1/\eta$ , there exists  $d = O\left[ (r \log n)^{1/\alpha} \right]$  (assuming n > r), such that if  $\mathbf{P} \in \mathbb{R}^{d \times D}$  is i.i.d. Cauchy, we have

$$\underset{i \in [n]}{\operatorname{arg\,min}} d_{\ell^{1}}\left(\mathbf{Pq}, \mathbf{P}\mathcal{S}_{i}\right) = 1 \tag{2.1}$$

with (nonzero) constant probability.

The choice of the first subspace as the nearest is only for notational and expository convenience. Also we write  $\arg\min_{i\in[n]}d_{\ell^1}\left(\mathbf{Pq},\mathbf{PS}_i\right)=1$  to mean that the first subspace is the nearest unambiguously, i.e., the set of minimizers is a singleton (this comment applies to similar situations below). The condition in Theorem 2.1 depends on several factors. Perhaps the most interesting is the relative gap  $\eta$  between the closest subspace distance and the second closest subspace distance. Notice that  $\eta \in [1, \infty)$ , and that the exponent  $1/\alpha$  becomes large as  $\eta$  approaches one. This suggests that our dimensionality reduction will be most effective when the relative gap is nonnegligible. For example, when  $\eta = 1/2$  the required dimension is proportional to  $r^2$ .

Notice also that d depends on the number of models n only through its logarithm. This rather weak dependence is a strong point, and, interestingly, mirrors the Johnson-Lindenstrauss lemma for dimensionality reduction in  $\ell^2$ , even though JL-syle embeddings are impossible for  $\ell^1$ .

Before stating our overall algorithm, we suggest two additional practical implications of Theorem 2.1. First, Theorem 2.1 only guarantees success with constant probability. This probability is easily amplified by taking T independent trials. Because the probability of failure drops exponentially in T, it usually suffices to keep T rather small. Each of these T trials generates one or more candidate subspaces  $\mathbf{S}_i$ . We can then perform  $\ell^1$  regression in  $\mathbb{R}^D$  to determine which of these candidates is actually nearest to the query. Note that it may also be possible to perform this second step in  $\mathbb{R}^{d'}$ , where  $d < d' \ll D$ .

Second, the importance of the gap  $\eta$  suggests another means of controlling the resources demanded by the algorithm. Namely, if we have reason to believe that  $\eta$  will be especially small, we may instead set d according to the gap between  $\xi_{1'}$  and  $\xi_{k'}$ , for some k' > 2. With this choice, Theorem 2.1 implies that with constant probability the desired subspace is amongst the k'-1 nearest to the query. Again, all of these k'-1 subspaces need to be retained for further examination. However, if  $k' \ll n$ , this is still a significant saving over the naive approach.

We complement our main result above with a result on the lower bound of the projecting dimension d, which basically says any randomized embedding that is oblivious to the query and subspaces has the target dimension dictated by  $\log n, r$  and reciprocal of  $\log \eta_{\min}$ , in order to preserve the identity of the nearest subspace with non-negligible probability.

Theorem 2.2. Fix any  $r, n \in \mathbb{Z}_+, \eta_{min} > 1$  and  $\gamma \in (1/n, 1)$ . Let  $d \in \mathbb{Z}_+$  satisfy:  $\forall D \geq r$ ,  $\exists$  a distribution  $\mu$  over  $\mathbb{R}^{d \times D}$ , such that  $\forall$  set  $\{S_1, \dots, S_n\}$  of r-dimensional subspaces and point  $\mathbf{q} \in \mathbb{R}^D$  with the property  $d_{\ell^1}(\mathbf{q}, S_1) \leq d_{\ell^1}(\mathbf{q}, S_i) / \eta_{\min}$ ,  $\forall i \in [n] \setminus \{1\}$ , one has

$$\mathbb{P}_{\mathbf{P} \sim \mu} \left[ \underset{i \in [n]}{\operatorname{arg \, min}} \, d_{\ell^1} \left( \mathbf{P} \mathbf{q}, \mathbf{P} \mathcal{S}_i \right) = 1 \right] \ge \gamma. \tag{2.2}$$

Then  $d \ge \max\left(C_1 \frac{1}{\log 3(\eta_{\min} + 1)} \log \frac{1}{1 - \gamma} \log n - C_2 \frac{r}{\log r}, r\right)$  for some numerical constants  $C_1, C_2$ .

We restrict the probability to be greater than 1/n to rule out any case worse than random guess. The proof is provided in Appendix F. We note that there is a significant gap between the upper bound in Theorem 2.1 and the lower bound in Theorem 2.2. In particular, it is not clear whether  $\eta_{\min}$  should enter the bound in its current form, which is extremely bad for small  $\eta_{\min}$ , or resemble our lower bound, which is significantly milder. To resolve these issues remains an open problem.

3. A Sketch of the Analysis. In this section, we sketch the analysis leading to Theorem 2.1. The basic rationale for using Cauchy projection is that the Cauchy distribution is the unique *stable* distribution for the  $\ell^1$  norm: if  $\mathbf{v} \in \mathbb{R}^D$  is any fixed vector, and  $\mathbf{P} \in \mathbb{R}^{d \times D}$  is a matrix with iid Cauchy entries, then the vector

$$\mathbf{P}\mathbf{v} \equiv_d \|\mathbf{v}\|_1 \times \mathbf{z},$$

where **z** is again an iid Cauchy vector, and  $\equiv_d$  denotes equality in distribution. So,  $\|\mathbf{P}\mathbf{v}\|_1 \equiv_d \|\mathbf{v}\|_1 \|\mathbf{z}\|_1 = \|\mathbf{v}\|_1 \sum_i |z_i|$ . The random variables  $|z_i|$  are iid half-Cauchy, with probability density function

$$f_{\mathcal{HC}}(x) = \frac{2}{\pi} \frac{1}{1+x^2} \quad \text{if } x \ge 0,$$
 (3.1)

and  $f_{\mathcal{HC}}(x) = 0$  for x < 0.

In point-to-subspace query, we need to understand how **P** acts on many vectors **v** simultaneously – including the query **q** and all of the subspaces  $S_1 ... S_n$ . Here, we encounter a challenge: although the Cauchy is the unambiguously correct distribution for estimating  $\ell^1$  norms, it is rather ill-behaved: its mean and variance do not exist, and the sample averages  $\frac{1}{n} \sum_i |z_i|$  do not obey the classical Central Limit Theorem.

Fig. 3.1 shows how this behavior affects the point-to-subspace distance  $d_{\ell^1}(\mathbf{q}, \mathcal{S})$ . The figure shows a histogram of the random variable  $\psi = d_{\ell^1}(\mathbf{Pq}, \mathbf{PS})$ , over randomly generated Cauchy matrices  $\mathbf{P}$ , for two different configurations of query  $\mathbf{q}$  and subspace  $\mathcal{S}$ . Two properties are especially noteworthy. First, the upper tail of the distribution can be quite heavy: with non-negligible probability,  $\psi$  may significantly exceed its median. On the other hand, the lower tail is much better behaved: with very high probability,  $\psi$  is not significantly smaller than its median. This inhomogeneous behavior (in particular, the heavy upper tail) precludes very tight distance-preserving embeddings using the Cauchy. However, our goal is *not* to find an embedding of the data, per se, but rather to find the nearest subspace,  $\mathcal{S}_{\star}$ , to the query. In fact, for nearest subspace search, this inhomogeneous behavior is much less of an obstacle. To guarantee to find  $\mathcal{S}_{\star}$ , we need to ensure that

- (i) **P** does not increase the distance from **q** to  $\mathcal{S}_{\star}$  too much, and,
- (ii) **P** does not shrink the distance from **q** to any of the other subspaces  $S_i$  too much.

The first property, (i), holds with constant probability: although the tail of  $\psi$  is heavy, with probability at least 1/2,  $\psi \leq \text{median}(\psi)$ . For the second event, (ii), **P** needs to be well-behaved on n-1 subspaces simultaneously. Notice, however, that for the bad subspaces  $S_i$ , the lower tail in Figure 3.1 is most important. If projection happens to significantly increase

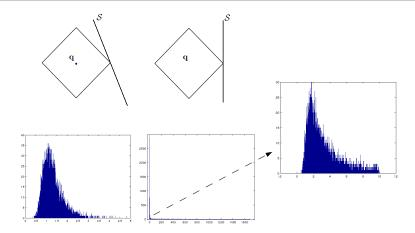


Figure 3.1. Statistics of  $\ell^1$  distance ratios (after vs. before) by random projections over 10000 trials. The subspaces are randomly-oriented (1<sup>st</sup> column) and axis-aligned (2<sup>nd</sup> column), respectively. Here r = 10, D = 10000, d = 35, and  $d_{\ell^1}(q, S) = 1$ .

the distance between  $\mathbf{q}$  and  $\mathcal{S}_i$ , this will not cause an error (and may even help!). Since the lower tail is sharp, we *can* guarantee that if d is chosen correctly,  $\mathbf{Pq}$  will not be significantly closer to any of the  $\mathbf{PS}_i$ .

Below we describe some of the technical manipulations needed to carry this argument through rigorously, and state key lemmas for each part. Sec. 3.1 elaborates on property (i), while Sec. 3.2 describes the arguments needed to establish property (ii). Theorem 2.1 follows directly from the results in Secs. 3.1 and 3.2. This argument, as well as proofs of several routine or technical lemmas are deferred to the appendix.

3.1. Bounded expansion for the good subspace. Let  $\mathbf{v}_{\star} \in \mathcal{S}_{\star}$  be a closest point to  $\mathbf{q}$  in  $\ell^1$  norm, before projection:

$$\mathbf{v}_{\star} \in \arg\min_{\mathbf{v} \in \mathcal{S}_{\star}} \|\mathbf{q} - \mathbf{v}\|_{1}.$$

Such a point  $\mathbf{v}_{\star}$  may not be unique, but always exists. After projection,  $\mathbf{P}\mathbf{v}_{\star}$  might no longer be the closest point to  $\mathbf{P}\mathbf{q}$ . However, the distance  $\|\mathbf{P}\mathbf{q} - \mathbf{P}\mathbf{v}_{\star}\|_{1}$  does upper bound the distance from  $\mathbf{P}\mathbf{q}$  to  $\mathbf{P}\mathcal{S}_{\star}$ :

$$d_{\ell^1}\left(\mathbf{P}\mathbf{q},\mathbf{P}\mathcal{S}_{\star}\right) = \min_{\mathbf{h} \in \mathbf{P}\mathcal{S}_{\star}} \|\mathbf{P}\mathbf{q} - \mathbf{h}\|_1 \leq \|\mathbf{P}\mathbf{q} - \mathbf{P}\mathbf{v}_{\star}\|_1 = \|\mathbf{P}(\mathbf{q} - \mathbf{v}_{\star})\|_1.$$

Hence, it is enough to show that **P** preserves the norm of the particular vector  $\mathbf{w} = \mathbf{q} - \mathbf{v}_{\star}$ . We use the following lemma for this purpose, the proof of which can be found in Appendix B.

Lemma 3.1. There exists a numerical constant  $c \in (0,1)$  with the following property. If  $\mathbf{w} \in \mathbb{R}^D$  be any fixed vector,  $2 \le d \in \mathbb{Z}_+$ , and suppose that  $\mathbf{P} \in \mathbb{R}^{d \times D}$  is a matrix with i.i.d. standard Cauchy entries, then

$$\mathbb{P}\left[\|\mathbf{P}\mathbf{w}\|_{1} \leq \frac{2}{\pi}d\log d\|\mathbf{w}\|_{1}\right] \geq c. \tag{3.2}$$

**3.2. Bounded contraction for the bad subspaces.** For the "bad" subspaces  $S_2 ... S_n$ , our task is more complicated, since we have to show that under projection  $\mathbf{P}$ , no point in  $S_i$  comes close to  $\mathbf{q}$ . In fact, we will show something slightly stronger: for appropriate  $\gamma$ , with high probability the following holds for any i:

$$\forall \mathbf{w} \in \mathcal{S}_i \oplus \operatorname{span}(\mathbf{q}), \quad \|\mathbf{P}\mathbf{w}\|_1 \ge \gamma \|\mathbf{w}\|_1. \tag{3.3}$$

Above,  $\oplus$  denotes the direct sum of subspaces, so  $\tilde{\mathcal{S}}_i = \mathcal{S}_i \oplus \operatorname{span}(\mathbf{q})$  is the linear span of  $\mathcal{S}_i$  and the query together. Since for any  $\mathbf{v} \in \mathcal{S}_i$ ,  $\mathbf{q} - \mathbf{v} \in \tilde{\mathcal{S}}_i$ , whenever (3.3) holds, we have

$$d_{\ell^{1}}\left(\mathbf{P}\mathbf{q}, \mathbf{P}\mathcal{S}_{i}\right) = \min_{\mathbf{v} \in \mathcal{S}_{i}} \|\mathbf{P}\mathbf{q} - \mathbf{P}\mathbf{v}\|_{1} \geq \min_{\mathbf{v} \in \mathcal{S}_{i}} \|\mathbf{P}(\mathbf{q} - \mathbf{v})\|_{1}$$
  
 
$$\geq \min_{\mathbf{v} \in \mathcal{S}_{i}} \gamma \|\mathbf{q} - \mathbf{v}\|_{1} = \gamma d_{\ell^{1}}\left(\mathbf{q}, \mathcal{S}_{i}\right), \tag{3.4}$$

and the distance to any "bad" subspace  $S_i$  contracts by at most a factor of  $\gamma$ .

To show (3.3), we use a discretization argument. Let  $\Gamma$  denote the intersection of the unit  $\ell^1$  "sphere" with the expanded subspace  $\tilde{\mathcal{S}}_i$ :

$$\Gamma = \{ \mathbf{w} \mid \|\mathbf{w}\|_1 = 1 \} \cap \tilde{\mathcal{S}}_i.$$

Recall that for any set  $\Gamma$ , an  $\varepsilon$ -net is a subset  $N_i$  such that for every  $\mathbf{w} \in \Gamma$ ,  $\|\mathbf{w} - \mathbf{w}'\|_1 \le \epsilon$  for some  $\mathbf{w}' \in N$ . Standard arguments (see [24]) show that for any  $\epsilon > 0$ , there exists an  $\epsilon$  net  $N_i$  for  $\Gamma$  of size at most  $(3/\epsilon)^{r+1}$ .

Consider the following two events:

- (ii.a)  $\min_{\mathbf{w}' \in N} \|\mathbf{P}\mathbf{w}'\|_1 \ge \beta$ , and
- (ii.b) For all  $\mathbf{w} \in \tilde{\mathcal{S}}_i$ ,  $\|\mathbf{P}\mathbf{w}\|_1 \leq L\|\mathbf{w}\|_1$ .

When both hold, we have for any  $\mathbf{w} \in \Gamma$  (with associated closest point  $\mathbf{w}' \in N_i$ )

$$\|\mathbf{P}\mathbf{w}\|_{1} \ge \|\mathbf{P}\mathbf{w}' + \mathbf{P}(\mathbf{w} - \mathbf{w}')\|_{1} \ge \|\mathbf{P}\mathbf{w}'\|_{1} - \|\mathbf{P}(\mathbf{w} - \mathbf{w}')\|_{1} \ge \beta - L\epsilon.$$
 (3.5)

Moreover, since for any  $\mathbf{w} \in \tilde{\mathcal{S}}_i$ ,  $\mathbf{w}/\|\mathbf{w}\|_1 \in \Gamma$ , we have that

$$\forall \mathbf{w} \in \tilde{\mathcal{S}}_i, \quad \|\mathbf{P}\mathbf{w}\|_1 \ge (\beta - L\epsilon)\|\mathbf{w}\|_1,$$

and we may set  $\gamma = \beta - L\epsilon$ . So, it is left to establish items (ii.a) and (ii.b) above.

Establishing (ii.a). We use the following tail bound:

Lemma 3.2 (Concentration in Lower Tail). Let  $\mathbf{P} \in \mathbb{R}^{d \times D}$  be an iid Cauchy matrix. Then for any fixed vector  $\mathbf{w} \in \mathbb{R}^D$  and  $\alpha, \delta \in (0, 1)$ ,

$$\mathbb{P}\left[\left\|\mathbf{P}\mathbf{w}\right\|_{1} < (1-\alpha)\left(1-\delta\right)\frac{2}{\pi}d\log d\left\|\mathbf{w}\right\|_{1}\right] < d^{1-\alpha}\exp\left(-\frac{\delta^{2}}{2\pi}d^{\alpha}\right). \tag{3.6}$$

In hindsight, the exponent  $\alpha$  in the power gives rise to the exponential factor in our bound for d in Theorem 2.1. Unfortunately, we are able to establish a concrete lower bound on the probability, which shows this estimate gives the optimal power. Detailed discussions and proofs are deferred to Appendix C.

This bound is sharp enough to allow us to simultaneously lower bound  $\|\mathbf{P}\mathbf{w}'\|_1$  over all  $\mathbf{w}' \in N_i$ . Set

$$\beta_{\alpha,\delta} = (1 - \alpha)(1 - \delta)\frac{2}{\pi}d\log d,$$

and let  $\mathcal{E}_{\text{net},i}$  denote the event that there exists  $\mathbf{w}' \in N_i$  with  $\|\mathbf{P}\mathbf{w}'\|_1 < \beta_{\alpha,\delta}\|\mathbf{w}'\|_1$ .

$$\mathbb{P}\left[\mathcal{E}_{\text{net},i}\right] < |N_i| d^{1-\alpha} \exp\left(-\frac{\delta^2}{2\pi} d^{\alpha}\right). \tag{3.7}$$

Establishing (ii.b). In bounding the Lipschitz constant L in (ii.b), we have to cope with the heavy tails of the Cauchy, and simple arguments like the above argument for  $\beta$  are insufficient. Rather, we borrow an elegant argument of Sohler and Woodruff [32]. The rough idea is to work with a certain special basis for  $\tilde{S}_i$ , which can be considered an  $\ell^1$  analogue of an orthonormal basis. Just as an orthonormal basis preserves the  $\ell^2$  norm, an  $\ell^1$  well-conditioned basis approximately preserves the  $\ell^1$  norm, up to distortion (r+1). The argument then controls the action of  $\mathbf{P}$  on the elements of this basis. Due to space limitations, we defer further discussion of this idea to Appendix D, and instead simply state the resulting bound:

Lemma 3.3. Let  $\mathbf{P} \in \mathbb{R}^{d \times D}$  be an iid Cauchy matrix, and S a fixed subspace of dimension r+1. Set  $L = \sup_{\mathbf{w} \in S \setminus \{\mathbf{0}\}} \|\mathbf{P}\mathbf{w}\|_1 / \|\mathbf{w}\|_1$ . Then for any B > 0, we have

$$\mathbb{P}[L > t(r+1)] \le \frac{2d(r+1)}{\pi B} + \frac{2d}{\pi t} \log \sqrt{1 + B^2}.$$
 (3.8)

The proof of Theorem 2.1 follows from Lemmas 1-3 above, by choosing appropriate values of the parameters B, t,  $\delta$  and  $\epsilon$ . We give the detailed calculation in Appendix E.

**4. Experiments.** We present two experiments to corroborate our theoretical results and demonstrate their particular relevance to subspace-based robust instance recognition.

### 4.1. Note on Implementation.

Projection Matrices and Subspaces. Theorem 2.1 is for any fixed set of subspaces and any fixed query point. Of course, if we fix the projection matrix  $\mathbf{P}$  and consider many different query points, the success or failure of approximation to each query will be dependent. This suggests sampling a new matrix  $\mathbf{P}$  for each new query, which would then require that we re-project each of the subspaces  $\{S_i\}$ . In practice, it is more efficient to maintain a pool of k Cauchy projection matrices<sup>3</sup>  $\{\mathbf{P}_j\}$  and store  $\mathbf{P}_jS_i$  for each i and j. During testing, we randomly sample a combination of  $N_{rep}$  ("rep" for repetition) matrices and corresponding projected subspaces and also apply these projections to the query. This sampling strategy from a finite pool does not generate independent projections for different query points, but it allows economic implementation and empirically still yields impressive performance. We will specify the values for k and  $N_{rep}$  for different experiments.

<sup>&</sup>lt;sup>3</sup>The standard Cauchy projection matrix  $\mathbf{P}$  can be generated as  $\mathbf{A}$ ./ $\mathbf{B}$ , where both  $\mathbf{A}$  and  $\mathbf{B}$  are i.i.d. standard normals and "./" denotes element-wise matrix division.

Sun, Zhang, and Wright

Solvers for  $\ell^1$  Regression. We perform high-dimensional NS search in  $\ell^1$  (HDL1) as baseline. Considering the large scale of the  $\ell^1$  regression, we employ an Augmented Lagrange Method (ALM) numerical solver [40] whenever the recognition performance is not noticeably impacted; otherwise we employ the more accurate interior point method (IPM) solvers [10]. All the other instances of  $\ell^1$  regression in the projected low dimensions are handled by interior point method (IPM) solvers.

**4.2. Robust Face Recognition on Extended Yale B.** Under certain physical assumptions, images of one person taken with fixed pose and varying illumination can be well-approximated using a nine-dimensional linear subspace [4]. Because physical phenomena such as occlusions and specularities, as well as physical properties such as nonconvexity [42] may cause violation of the low-dimensional linear model, we formulate the recognition problem as one of finding the closest subspace to  $\mathbf{q}$  in  $\ell^1$  norm [38]<sup>4</sup>.

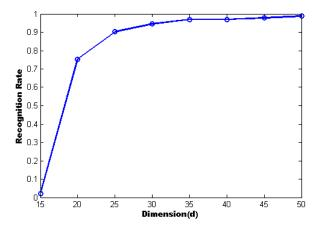
The Extended Yale B face dataset [20] (EYB, cropped version) contains cropped, well-aligned frontal face images ( $168 \times 192$ ) of 38 subjects under 64 illuminations (2,432 images in total, the 18 corrupted during acquisition not used here). For each subject, we randomly divided the images into two halves, leading to 1205 training images and 1209 test images. To better illustrate the behavior of our algorithm, we strategically divided the test set into two subsets: moderately illuminated (909, **Subset M**) and extremely illuminated (300, **Subset E**). The division is based on the light source direction (wrt. the camera axis): images taken with either azimuth angle greater than  $90^{\circ}$  or elevation angle greater than  $60^{\circ}$  would be classified as extremely illuminated  $^{5}$ .

**Recognition with Original Images.** Figure 4.1 presents the evolution of recognition rate on **Subset M** as the projection dimension (d) grows with only one repetition of the projection  $(N_{rep} = 1)$ . We took the subspace dimension to be nine (r = 9) as conventional. Our experiment shows the HDL1 achieves perfect recognition (100%) on this subset, implying recognition in this subset corresponds perfectly to NS search in  $\ell^1$ . So Figure 4.1 actually represents the evolution of "average" success probability for one repetition over the subset. Suppose the distance gap  $\eta$  is significant such that  $1/\alpha \to 1$  (recall  $\alpha$  is near  $1 - 1/\eta$  in our Theorem 2.1), our theorem suggests that one needs to set roughly  $d = r \log n = 9 * \log 38 \approx 33$  to achieve a constant probability of success. Our result is consistent with this theoretical prediction and the probability is already stable above 0.9 for  $d \ge 25$ . With 3 repetitions and d = 25, the overall recognition rate is 99.56% (4 errors out of 909), nearly perfect. Figure 4.2 presents the failing cases. They either contain significant artifacts or approach the extremely illuminated cases, the failing mechanism and remedy of which are explained below.

For extremely illuminated face images, the  $\ell^1$  distance gap between the first and second nearest subspaces is much less significant (one example shown in Figure 4.3). Our theory suggests d should be increased to compensate for the weak gap (because the exponent  $1/\alpha$ 

<sup>&</sup>lt;sup>4</sup>In other words, we formulate the problem as  $\ell^1$  nearest subspace ( $\ell^1$  NS) search. This is different from the idea of sparse representation in SRC [38] for face recognition. Since our focus here is not to propose a new or optimal face recognition algorithm (although  $\ell^1$  NS method happens to be new for the task), we prefer to save detailed discussions in this line for future work. Nevertheless, our preliminary results indeed suggest  $\ell^1$  NS is as competitive as SRC for the popular extendted Yale B face recognition benchmark we have used here.

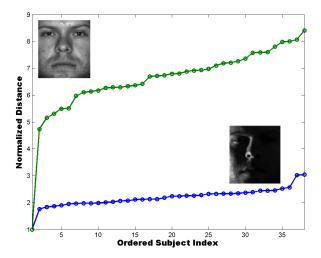
<sup>&</sup>lt;sup>5</sup>Note that this division does not closely match in any way the four subset division coming with the database, as described in [20].



**Figure 4.1.** Recognition rate versus projection dimension (d) with one repetition on **Subset M** face images of EYB. The recognition rate stays stable above 90% with  $d \ge 25$ . The high-dimensional NS in  $\ell^1$  achieves perfect (100%) recognition. Note the ambient dimension in this case is  $D = 168 \times 192 = 32256$ .



Figure 4.2. Failing cases of our method on Subset M of EYB.



**Figure 4.3.** Samples of moderately/extremely illuminated face images and their  $\ell^1$  distances to other subject subspaces. The subjects have been ordered in ascending order of  $\ell^1$  distance from the sample and the distances are normalized such that the first distance is 1. Note that for the moderately illuminated sample, a distance gap of about 4.8 is observed while this is only about 1.8 for the extremely illuminated sample.

becomes significant). Our experimental results confirm this prediction. Specifically, for r = 15 (we took this to be higher than 9 to account for the great variation due to extreme illuminations

in this case), the HDL1 achieves 94.7% accuracy while our method achieves only 79.3% when d = 25 and  $N_{back} = 5$  ( $N_{back}$  is the number of back-research in high dimensions). The recognition rate is boosted significantly when we increase d, or increase  $N_{back}$  (this is another way of amplifying the success probability), as evident from Table 4.1.

Table 4.1
Recognition Rate (%) on Subset E of EYB with varying d and  $N_{back}$ .

	HDL1	d = 25	d = 50	d = 70
$r = 15, N_{back} = 5$	94.7	79.3	87.7	92.3
$r = 15, N_{back} = 10$	94.7	87.3	92.0	94.0

Recognition on Artificially Corrupted Images. In order to illustrate the robustness of  $\ell^1$  NS approach for recognition and particularly the capability of our method to preserve such property of  $\ell^1$ , we emulated the robust recognition experiment on artificially corrupted images, as done in [38]. To be specific, Subset 1 and Subset 2, which comprise images taken under nearfrontal illuminations, are used for training; and Subset 3 is used for testing. We corrupted each original test image with (1) randomly-distributed sparse corruptions, and (2) structured occlusions. For the first setting, we replaced, respectively, 10% to 90% (with 10% resolution) of randomly chosen pixels of the test images with i.i.d. uniform integer values in  $[0,255]^7$ . For the second, the mandril image is scaled to, again 10% to 90% (with 10% resolution), of the image size, and imposed on the image with randomly chosen locations. Figure 4.4 shows some typical samples of both cases, and also the effect of corruptions on distance gaps - corruptions significantly weaken the gaps. In particular, the gap drops to 1 very rapidly as the corruption level increases, suggesting according to our theory that significant dimension reduction via projection is not likely beyond low corruption levels (say 20% from the plot).

To get a flavor of the level of approximation, we fix k = 100,  $N_{rep} = 5$ , r = 9, and compare the HDL1 with our approximation scheme (dubbed LDL1) for d = 100, d = 200, and d = 300, respectively. To demonstrate the advantage of  $\ell^1$  norm in terms of stability against corruptions, we also include comparison with the very natural  $\ell^2$  NS variant (dubbed HDL2)<sup>8</sup>. Figure 4.5 summarizes the recognition performances for each setting. Our method exhibits comparable level of performance with the HDL1 for corruptions less than or equal to 20% and observable performance lag beyond. This is a reasonable price to pay as we insist on working in low dimensions for efficiency. In our current setting of the dimension, the performance of LDL1 is even worse than HDL2 for the random corruption model, and consistently better than the HDL2 for the structured occlusion model. Further increasing d is likely to improve the approximation accuracy.

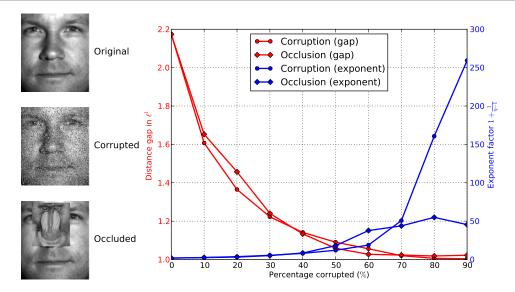
**4.3. Object Instance Recognition.** To investigate the applicability of our proposal for large-scale recognition tasks, we took a subset of the multi-purpose Amsterdam Library of Object Images (ALOI) library [21]<sup>9</sup>. This subset comprises images of 1000 toy-like objects

<sup>&</sup>lt;sup>6</sup>The subset division completely matches the division in [20], which can also be found online: http://cvc.yale.edu/projects/yalefacesB/subsets.html.

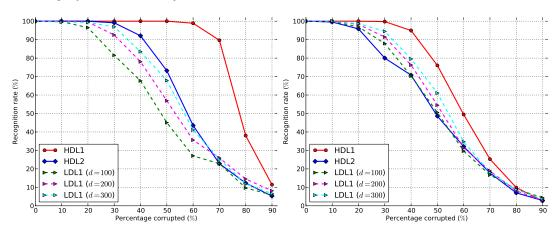
<sup>&</sup>lt;sup>7</sup>In other words, any valid pixel value for 8-bit gray-scaled image.

<sup>&</sup>lt;sup>8</sup>This is exactly the nearest subspace classifier that was compared to the SRC classifier in [38].

<sup>&</sup>lt;sup>9</sup>Available online: http://staff.science.uva.nl/~aloi/.



**Figure 4.4.** Left: Sample of original images and the corrupted versions. In both corrupted images 20% of the pixels are contaminated. Right: Evolution of the distance gap due to corruptions and the corresponding exponents calculated as  $1 + \frac{1}{\eta - 1}$  (in accordance with theorem 2.1). The distance gap is estimated by taking one random example from each test subject.



**Figure 4.5.** Recognition rate under corruptions for on EYB.  $(k = 100, N_{rep} = 3, r = 9, throughout the experiments.) Left: under random corruptions; Right: under structured occlusion.$ 

with fixed pose, taken under 24 different illumination directions for each object, and hence includes 24 images per object. We randomly took 12 images of each object for training, and the rest for test. Although these objects in general have nonconvex shapes and non-Lembertian reflectance property, we still approximate the collection of images of each object with a nine-dimensional subspace as proposed in [4]. This again turns the recognition problem naturally into a subspace search problem.

Again we are interested in robust recognition. We added random corruption of varying percentage (10%  $\sim$  70%) to the test images, similar to the above for face images. We fixed r = 9, k = 100,  $N_{rep} = 30$ . Table 4.2 compares the performance of HDL1 and HDL2 under

image corruption.

Table 4.2

Recognition rate under corruptions for the selected (fixed pose but varying illumination conditions) ALOI subset  $(r = 9, k = 100, N_{rep} = 30)$ .

Corruption Level (%)	0	10	20	30	40	50	60	70
HDL1 (%)	99.35	99.40	99.42	99.45	99.47	99.24	43.33	1.85
$\mathrm{HDL2}(\%)$	99.72	96.29	59.22	24.30	7.87	1.68	0.53	0.13
_ LDL1(\%, $d = 200$ )	99.41	99.10	89.54	66.74	42.62			
$\overline{\text{Distance Gap }(\tilde{\eta})}$	4.2858	1.3912	1.2074	1.1339	1.0833	1.0476	1.0117	

The  $\ell^1$  NS method again exhibits impressive tolerance to these corruption, as compared to the  $\ell^2$  variant.<sup>10</sup> In particular, HDL1 tolerates corruptions up to 50% almost perfectly, on the test set. By comparison, HDL2 fails badly for corruption level beyond 10%. Our approximation scheme, LDL1 with d=200, turns out to be effective for corruptions lower than 20% (remains almost  $\geq 90\%$  correct), and fails gradually beyond that. We did not try higher projection dimensions, as 1) the computational burden would expand rapidly, and 2) from the estimate in Figure 4.4, the exponent associated with the predicted dimensions by our theory would be significant for distance gap lower than 1.2, leading to significant demand for large d.

**Appendix A. Notation and Preliminaries.** We present detailed proofs to our technical lemmas and the main theorem in this part. We also present an exploratory experiment on handwritten digit recognition by our method.

Preliminaries on Cauchy and Half-Cauchy Distributions. We will deal exclusively with the standard Cauchy RV's  $X \sim \mathcal{C}(0,1)$  with PDF  $p_{\mathcal{C}}(x) = \frac{1}{\pi} \frac{1}{1+x^2}$  and the standard half-Cauchy RV's  $X \sim \mathcal{HC}(0,1)$  with PDF

$$p_{\mathcal{HC}}(x) = \begin{cases} \frac{2}{\pi} \frac{1}{1+x^2} & x \ge 0\\ 0 & x < 0 \end{cases}.$$
 (A.1)

One remarkable aspect of the standard Cauchy is it is  $\ell^1$  stable, i.e., for i.i.d.  $X_1, \dots, X_n \sim \mathcal{C}(0,1), \sum_{i=1}^n X_i \sim \|\mathbf{X}\|_1 \Phi$ , where  $\mathbf{X} = [X_1, \dots, X_n]$  and  $\Phi \sim \mathcal{C}(0,1)$ . This fact is fundamental to our subsequent analysis. In addition, the following two-sided bound for upper tail of a half-Cauchy RV will also be useful.

Lemma A.1. For  $X \sim \mathcal{HC}(0,1)$ , we have  $\forall t \geq 1$ 

$$\frac{1}{\pi} \frac{1}{t} \le \mathbb{P}\left[X \ge t\right] \le \frac{2}{\pi} \frac{1}{t}.\tag{A.2}$$

<sup>&</sup>lt;sup>10</sup>Systematic report of recognition results on ALOI is rare, with many only on a subset, say 300 objects, perhaps because of the significant scale. One exception is [19], which reports recognition performance under many different settings with state-of-the-art visual recognition schemes. Particularly relevant to our result here is they evaluated recognition on the illumination subset we choose here with the biologically-inspired HMAX model. With 25% of the data for training, they achieved 83.13% recognition rate.

*Proof.* We have

$$\frac{1}{\pi} \frac{1}{t} = \frac{2}{\pi} \int_{t}^{\infty} \frac{1}{2x^{2}} dx \le \mathbb{P}[X \ge t] = \frac{2}{\pi} \int_{t}^{\infty} \frac{1}{1+x^{2}} dx \tag{A.3}$$

$$\leq \frac{2}{\pi} \int_{t}^{\infty} \frac{1}{x^2} dx = \frac{2}{\pi} \frac{1}{t}.$$
 (A.4)

In fact, the upper bound holds for any t > 0.

**Notation.** For any matrix  $\mathbf{A}$ , we will use  $\mathbf{A}_{i*}$  to denote its  $i^{th}$  row, and  $\mathbf{A}_{*j}$  its  $j^{th}$  column. We use  $G^A(x; \alpha, \beta, \gamma, \lambda)$  to denote the (general) stable distribution with characteristic exponent  $\alpha$ , skewness  $\beta$ , location  $\gamma$ , and scale  $\lambda$ , in form A, following the convention in [34]. Also we write  $G^A(x; \alpha, \beta)$  when  $\gamma = 0$  and  $\lambda = 1$ , thinking of this setting as the canonical form<sup>11</sup>.

**Appendix B. Proof of Lemma 3.1.** We first describe the behavior of sum of i.i.d. half-Cauchy's in the limit, based on the *generalized center limit theorem* (GCLT), which we record below for the sake of completeness.

Theorem B.1 (GCLT, Page 62 in [34]). Let  $X_1, \dots, X_n$  be i.i.d. RV's with the distribution function  $F_X(x)$  satisfying the conditions

$$1 - F_X(x) \sim cx^{-\mu}, \quad x \to \infty \tag{B.1}$$

$$F_X(x) \sim d|x|^{-\mu}, \quad x \to -\infty,$$
 (B.2)

with  $\mu > 0^{12}$ . Then there exist sequences  $a_n$  and  $b_n > 0$  such that the distribution of the centered and normalized sum

$$Z_n = \frac{1}{b_n} \left( \sum_{i=1}^n X_i - a_n \right) \tag{B.3}$$

weakly converges to the stable distribution with parameters

$$\alpha = \begin{cases} \mu & \mu \le 2 \\ 2 & \mu > 2 \end{cases}, \quad \beta = \frac{c - d}{c + d}$$
 (B.4)

as  $n \to \infty$ :  $F_{Z_n}(x) \Rightarrow G^A(x; \alpha, \beta)$ . In particular, when  $\mu = 1$ , one can take

$$a_n = \beta (c+d) n \log n, \quad b_n = \frac{\pi}{2} (c+d) n.$$
 (B.5)

Lemma B.2.Let  $X_1, \dots, X_n$  be i.i.d. half-Cauchy RV's. Consider the sequence  $Z_n = \left(\sum_{i=1}^n X_i - \frac{2}{\pi} n \log n\right) / n$ . One has

$$F_{Z_n}(x) \Rightarrow G^A(x; 1, 1)$$
. (B.6)

<sup>&</sup>lt;sup>11</sup>These are effectively the *strictly stable* distributions, as termed in [34].

<sup>&</sup>lt;sup>12</sup>Note that there are obvious typographical errors in (2.5.17) and (2.5.18) in the original theorem statement. This can be seen from, e.g., Theorem 2 of §35 of Chapter 7 in [22].

*Proof.* We proceed by determining the parameters  $\mu, c, d, \alpha, \beta$  and sequences  $a_n$  and  $b_n$  as appearing in the GCLT above. For any half-Cauchy RV X, we have

$$1 - F_X(x) = \frac{2}{\pi} \int_x^{\infty} \frac{1}{1 + x^2} dx = \frac{2}{\pi} \left( \frac{\pi}{2} - \arctan x \right) = \frac{2}{\pi} \arctan \frac{1}{x}.$$
 (B.7)

When  $x \to \infty$ ,  $\left|\frac{1}{x}\right| \le 1$ . We expand  $\arctan \frac{1}{x}$  into an infinite series

$$1 - F_X(x) = \frac{2}{\pi} \arctan \frac{1}{x} = \frac{2}{\pi} \sum_{m=0}^{\infty} \frac{(-1)^m (1/x)^{2m+1}}{2m+1} \sim \frac{2}{\pi} \frac{1}{x} \text{ as } x \to \infty.$$
 (B.8)

So we have  $\mu=1,\,c=\frac{2}{\pi}.$  Since  $F_{X}\left(x\right)=0$  for any  $x\leq0,\,d=0.$  Hence we have

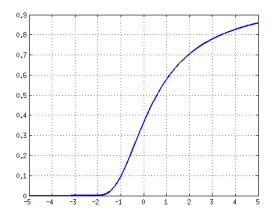
$$\alpha = \mu = 1, \ \beta = \frac{c+d}{c-d} = 1,$$
(B.9)

with the centering and normalizing sequences

$$a_n = \beta (c+d) n \log n = \frac{2}{\pi} n \log n, \ b_n = \frac{\pi}{2} (c+d) n = n.$$
 (B.10)

Hence the sequence  $Z_n$  converges weakly to  $G^A(x;1,1)$  in distribution.

A plot<sup>13</sup> of  $G^A(x;1,1)$  is included in Figure B.1, which will be useful to the following proof.



**Figure B.1.** Plot of the stable distribution  $G^{A}(x; 1, 1)$ .

<sup>&</sup>lt;sup>13</sup>We use implementation available online http://math.bu.edu/people/mveillet/html/alphastablepub. html. The convention used here (designated with subscript "ST") is almost identical to Zolotarev's form A (designated with subscript "A") in [34], with the following correspondences:  $\alpha_{ST} = \alpha_A$ ,  $\beta_{ST} = \beta_A$ ,  $\gamma_{ST} = \lambda_A$ ,  $\delta_{ST} = \gamma_A \lambda_A$ .

*Proof.* [of Lemma 3.1] By  $\ell^1$  stability of Cauchy, we have

$$\|\mathbf{P}\mathbf{w}\|_{1} = \left\|\sum_{i=1}^{d} \mathbf{P}_{i*}\mathbf{w}\right\|_{1} = \|\mathbf{w}\|_{1} \left\|\sum_{i=1}^{d} \Psi_{i}\right\|_{1} = \|\mathbf{w}\|_{1} \sum_{i=1}^{d} \Phi_{i},$$
 (B.11)

where  $\Psi_1, \dots, \Psi_d$  are i.i.d. Cauchy and  $\Phi_1, \dots, \Phi_d$  their corresponding half-Cauchy's. So we are interested in behavior of the sequence

$$p_d \doteq \mathbb{P}\left[\sum_{i=1}^d \Phi_i \le \frac{2}{\pi} d\log d\right] = \mathbb{P}\left[\frac{\sum_{i=1}^d \Phi_i - \frac{2}{\pi} d\log d}{d} \le 0\right]. \tag{B.12}$$

Again we consider the sequence  $S_d = \left(\sum_{i=1}^d \Phi_i - \frac{2}{\pi} d \log d\right)/d$ . Since  $S_d \Rightarrow G^A(x; 1, 1)$  as  $d \to \infty$ , and all stable distributions have continuous distribution function, we have for x = 0,

$$p_d = \mathbb{P}[S_d \le 0] \to G^A(0; 1, 1) \text{ as } d \to \infty.$$
 (B.13)

So there exists  $N \in \mathbb{N}$ , such that  $\forall d > N$ ,  $p_d \geq 0.3$ , where we observe that the numerical value  $G^A(0;1,1)$  is strictly greater than 0.3. So one can take the numerical constant c in the lemma as

$$c = \min(p_2, \dots, p_N, 0.3) \ge 0.$$
 (B.14)

To see c > 0, note that  $\forall d \in \mathbb{Z}_+ \setminus \{1\}$ ,

$$p_d = \mathbb{P}\left[\sum_{i=1}^d \Phi_i \le \frac{2}{\pi} d\log d\right] \ge \mathbb{P}\left[\Phi_i \le \frac{2}{\pi} \log d, \forall i \in [d]\right]$$
 (B.15)

$$= \left(\mathbb{P}\left[\Phi_1 \le \frac{2}{\pi} \log d\right]\right)^d = \left[\frac{2}{\pi} \arctan\left(\frac{2}{\pi} \log d\right)\right]^d > 0. \tag{B.16}$$

Hence we complete the proof.

## Appendix C. Proof of Lemma 3.2.

*Proof.* [of Lemma 3.2] Similar to the above it is enough to bound  $\sum_{i=1}^{d} \Phi_i$ . For the integer grid  $1 < 2 < \cdots < k$ , we have

$$\Phi_i \ge \mathbf{1}_{\Phi_i > 1} + \mathbf{1}_{\Phi_i > 2} + \dots + \mathbf{1}_{\Phi_i > k}$$
 (C.1)

and hence

$$\sum_{i=1}^{d} \Phi_i \ge \sum_{j=1}^{k} \sum_{i=1}^{d} \mathbf{1}_{\Phi_i \ge j}.$$
 (C.2)

Notice that  $\vartheta_j \doteq \sum_{i=1}^d \mathbf{1}_{\Phi_i \geq j}$  is the sum of d independent Bernoulli RV's with rate  $\mathbb{P}\left[\Phi_i \geq j\right]$  and hence  $\mathbb{E}\left[\vartheta_j\right] = d\mathbb{P}\left[\Phi_i \geq j\right]$ . An application of the Chernoff bound gives us

$$\mathbb{P}\left[\vartheta_{j} < (1 - \delta) d\mathbb{P}\left[\Phi_{i} \ge j\right]\right] < \exp\left(-\frac{\delta^{2} d\mathbb{P}\left[\Phi_{i} \ge j\right]}{2}\right). \tag{C.3}$$

Complement to the event any  $\vartheta_j$  deviates by over  $1-\delta$  relative to the mean as above, we have

$$\sum_{i=1}^{d} \Phi_i \ge d \left( 1 - \delta \right) \sum_{j=1}^{k} \mathbb{P} \left[ \Phi_i \ge j \right]$$
 (C.4)

$$= d(1 - \delta) \frac{2}{\pi} \sum_{j=1}^{k} \int_{j}^{\infty} \frac{1}{1 + x^{2}} dx$$
 (C.5)

$$= d(1 - \delta) \frac{2}{\pi} \sum_{j=1}^{k} \arctan(1/j) \ge d(1 - \delta) \frac{2}{\pi} \log(k),$$
 (C.6)

where the last inequality following from Lemma C.2. The failure probability is bounded as

$$\mathbb{P}\left[\sum_{i=1}^{d} \Phi_{i} \leq (1-\delta) d\frac{2}{\pi} \log\left(k\right)\right] < \sum_{j=1}^{k} \exp\left(-\frac{\delta^{2} d\mathbb{P}\left[\Phi_{i} \geq j\right]}{2}\right) \leq k \exp\left(-\frac{\delta^{2} d}{2\pi k}\right). \tag{C.7}$$

We obtain our result by setting  $k = d^{1-\alpha}$ .

We next show in some sense the above bound cannot be significantly improved.

Lemma C.1. For any  $d \in \mathbb{Z}_+$  and any  $\beta \in (0,1)$  such that  $d^{\beta} \geq 2$ , if  $\Phi_1, \dots, \Phi_d$  are i.i.d. Half-Cauchy, then

$$\mathbb{P}\left[\sum_{i=1}^{d} \Phi_{i} \leq \frac{2}{\pi} \beta d \log d + O\left(d\right)\right] \geq \frac{\exp\left(-Cd^{1-\beta}\right)}{1 + \log d},\tag{C.8}$$

where C is some numerical constant.

*Proof.* Let  $k = d^{\beta}$ . Note that when  $\Phi_i \leq k$ , we have

$$\Phi_i \le \mathbf{1}_{\Phi_i > 0} + \mathbf{1}_{\Phi_i > 1} + \dots + \mathbf{1}_{\Phi_i > k}.$$
 (C.9)

We again define  $\vartheta_j \doteq \sum_{i=1}^d \mathbf{1}_{\Phi_i \geq j}$  and  $p_j \doteq \mathbb{P}\left[\Phi_i \geq j\right]$ , then we have

$$\mathbb{P}\left[\vartheta_k = 0\right] = (1 - p_k)^d \ge \exp\left(2dp_k \log(1/2)\right) \ge \exp\left(-Cd^{1-\beta}\right),$$
 (C.10)

where the second inequality above follows from the fact  $\log(1-y) \ge 2y \log(1/2)$  for  $y \in [0,1/2]$ . Moreover we note that

$$\mathbb{E}\left[\vartheta_{j} \mid \vartheta_{k} = 0\right] \leq \mathbb{E}\left[\vartheta_{j}\right] = dp_{j},\tag{C.11}$$

so we have

$$\mathbb{P}\left[\sum_{i=1}^{d} \Phi_i > t \mid \vartheta_k = 0\right] \le \mathbb{P}\left[d + \sum_{j=1}^{k} \vartheta_j > t \mid \vartheta_k = 0\right] \tag{C.12}$$

$$\leq \frac{d + \sum_{j=1}^{k} \mathbb{E} \left[ \vartheta_j \mid \vartheta_k = 0 \right]}{t} \tag{C.13}$$

$$\leq \frac{d + d\sum_{j=1}^{k} p_j}{t} \tag{C.14}$$

$$\leq \frac{d + d/2 + 2d/\pi \int_{1}^{k} x^{-1} dx}{t}$$
 (C.15)

$$=\frac{\frac{2}{\pi}\beta d\log d + \frac{3}{2}d}{t}.$$
 (C.16)

We set

$$t = \left(1 + \frac{1}{\log d}\right) \left(\frac{2}{\pi}\beta d\log d + \frac{3}{2}d\right) = \frac{2}{\pi}\beta d\log d + O\left(d\right). \tag{C.17}$$

Then we have

$$\mathbb{P}\left[\sum_{i=1}^{d} \Phi_{i} \le t\right] \ge \mathbb{P}\left[\vartheta_{k} = 0\right] \mathbb{P}\left[\sum_{i=1}^{d} \Phi_{i} \le t \mid \vartheta_{k} = 0\right] \tag{C.18}$$

$$\geq \exp\left(-Cd^{1-\beta}\right)\left(1 - \frac{\log d}{1 + \log d}\right),$$
 (C.19)

yielding the result.

Lemma C.2.  $\forall k \in \mathbb{Z}_+, \ \sum_{j=1}^k \arctan{(1/j)} \ge \log{(k+1)}$ . Proof. It is true for k=1 as  $\pi/4 > \log(2)$ . Now suppose the claim holds for k-1, i.e.,  $\sum_{j=1}^{k-1}\arctan{(1/j)} \ge \log{(k)}$ , we need to show it holds for k. It suffices to show  $\arctan{(1/k)} \ge$  $\log(1+1/k)$ . This follows from the fact that  $\arctan x \ge \log(1+x)$  for  $x \in [0,1]$ .

#### Appendix D. Proof of Lemma 3.3.

We will need the definition of well-conditioned basis and some existence lemma to proceed.

Definition D.1 (Well-Conditioned Basis for Subspaces [13]). Let S be a r-dimensional linear subspace in  $\mathbb{R}^D$ . For  $p \in [1, \infty)$ , let  $\|\cdot\|_q$  be the dual norm of  $\|\cdot\|_p$ . Then a matrix  $\mathbf{U} \in \mathbb{R}^{D \times r}$ is  $(\alpha, \beta, p)$  -well-conditioned basis for  $\mathcal{S}$  if: (1) columns of  $\mathbf{U}$  are linearly independent; (2)  $\|\mathbf{U}\|_p \leq \alpha$ ; and (3)  $\forall \mathbf{z} \in \mathbb{R}^r$ ,  $\|\mathbf{z}\|_q \leq \beta \|\mathbf{U}\mathbf{z}\|_p$ . **U** is said to be a p-well-conditioned basis for  $\mathcal{S}$ if  $\alpha$  and  $\beta$  are  $r^{\mathcal{O}(1)}$  and independent of D.

The next lemma asserts the existence of 1-well-conditioned basis for any r-dimensional subspaces, justified by the existence of the Auerbach basis.

Lemma D.2 (Existence of 1-Well-Conditioned Basis, [13]). For any linear subspace  $\mathcal S$  of dimension r, there exists a (r, 1, 1)-well-conditioned basis.

*Proof.* [of Lemma 3.3] Any vector  $\mathbf{w} \in \mathcal{S}$  can be written as  $\mathbf{w} = \mathbf{A}\mathbf{x}$  for a 1-well-conditioned basis  $\mathbf{A}$  of  $\mathcal{S}$  and some  $\mathbf{x} \in \mathbb{R}^{r+1}$ . Hence provided that  $\sum_{j=1}^{r+1} \|\mathbf{P}\mathbf{A}_{*j}\|_1 \leq$ 

 $t \sum_{i=1}^{r+1} \|\mathbf{A}_{*i}\|_1$  holds, the following is true  $\forall \mathbf{w} \in \mathcal{S}$ :

$$\|\mathbf{P}\mathbf{w}\|_{1} = \|\mathbf{P}\mathbf{A}\mathbf{x}\|_{1} = \left\|\mathbf{P}\sum_{j=1}^{r+1}\mathbf{A}_{*j}x_{j}\right\|_{1} \le \sum_{j=1}^{r+1}|x_{j}|\|\mathbf{P}\mathbf{A}_{*j}\|_{1}$$
 (D.1)

$$\leq \|\mathbf{x}\|_{\infty} \sum_{j=1}^{r+1} \|\mathbf{P}\mathbf{A}_{*j}\|_{1} \leq \|\mathbf{x}\|_{\infty} t \sum_{j=1}^{r+1} \|\mathbf{A}_{*j}\|_{1}$$
 (D.2)

$$\leq \|\mathbf{A}\mathbf{x}\|_{1} t(r+1) = t(r+1) \|\mathbf{w}\|_{1},$$
 (D.3)

where the last inequality follows from the definition of 1-well-conditioned basis. Now to calculate the probability that the above holds, we resort to explicit derivation instead of invoking union bound that may result in looseness.

Let  $\Psi_{i,j} \doteq |\mathbf{P}_{i*}\mathbf{A}_{*j}|, \ \forall \ i \in [d], j \in [r+1]$ . Obviously  $\Psi_{i,j}$ 's are all Half-Cauchy RV's and also  $\Psi_{i,j}$ 's indexed by the same j are independent. Now

$$\mathbb{P}\left[\sum_{j=1}^{r+1} \|\mathbf{P}\mathbf{A}_{*j}\|_{1} \ge t \sum_{j=1}^{r+1} \|\mathbf{A}_{*j}\|_{1}\right]$$
(D.4)

$$= \mathbb{P}\left[\sum_{j=1}^{r+1} \left( \|\mathbf{A}_{*j}\|_{1} \sum_{i=1}^{d} \Psi_{i,j} \right) \ge t \sum_{j=1}^{r+1} \|\mathbf{A}_{*j}\|_{1} \right]$$
(D.5)

$$\leq \mathbb{P}\left[\exists \ \Psi_{i,j} > B\right] +$$

$$\mathbb{P}\left[\sum_{j=1}^{r+1} \left(\|\mathbf{A}_{*j}\|_{1} \sum_{i=1}^{d} \Psi_{i,j}\right) \ge t \sum_{j=1}^{r+1} \|\mathbf{A}_{*j}\|_{1} \mid \Psi_{i,j} \le B, \forall i, j\right] \mathbb{P}\left[\Psi_{i,j} \le B, \forall i, j\right] \quad (D.6)$$

$$\leq \frac{2d(r+1)}{\pi B} + \frac{\sum_{j=1}^{r+1} \left( \|\mathbf{A}_{*j}\|_{1} \mathbb{E}\left[\sum_{i=1}^{d} \Psi_{i,j} \mid \Psi_{i,j} \leq B, \forall i, j\right] \right)}{t \sum_{i=1}^{r+1} \|\mathbf{A}_{*j}\|_{1}} \mathbb{P}\left[\Psi_{i,j} \leq B, \forall i, j\right] \qquad (D.7)$$

$$= \frac{2d(r+1)}{\pi B} + \frac{\left(\sum_{j=1}^{r+1} \|\mathbf{A}_{*j}\|_{1}\right) \mathbb{E}\left[\sum_{i=1}^{d} \Psi_{i,j} \mid \Psi_{i,j} \leq B, \forall i, j\right]}{t \sum_{j=1}^{r+1} \|\mathbf{A}_{*j}\|_{1}} \mathbb{P}\left[\Psi_{i,j} \leq B, \forall i, j\right] \qquad (D.8)$$

$$= \frac{2d(r+1)}{\pi B} + \frac{d \mathbb{E} [\Psi_{1,1} \mid \Psi_{1,1} \le B]}{t} \mathbb{P} [\Psi_{i,j} \le B, \forall i, j]$$
 (D.9)

$$= \frac{2d\left(r+1\right)}{\pi B} + \frac{d \mathbb{E}\left[\Psi_{1,1}^{B}\right]}{t\mathbb{P}\left[\Psi_{1,1} \leq B\right]} \mathbb{P}\left[\Psi_{i,j} \leq B, \forall i, j\right]$$
(D.10)

$$\leq \frac{2d(r+1)}{\pi B} + \frac{d \mathbb{E}\left[\Psi_{1,1}^{B}\right]}{t} \leq \frac{2d(r+1)}{\pi B} + \frac{2d\log\sqrt{1+B^{2}}}{\pi t},\tag{D.11}$$

where  $\Psi_{1,1}^{B}$  is defined as

$$\Psi_{1,1}^B = \begin{cases} \Psi_{1,1} & \Psi_{1,1} \le B\\ 0 & \Psi_{1,1} > B \end{cases}, \tag{D.12}$$

and the expectation is evaluated as

$$\mathbb{E}\left[\Psi_{1,1}^{B}\right] = \frac{2}{\pi} \int_{0}^{B} \frac{x}{1+x^{2}} dx = \frac{1}{\pi} \log\left(1+x^{2}\right) \Big|_{0}^{B} = \frac{1}{\pi} \log\left(1+B^{2}\right). \tag{D.13}$$

This readily translates into the bound for the Lipschitz constant L.

## Appendix E. Summing up: Proof of Theorem 2.1.

*Proof.* [of Theorem 2.1] By Lemma 3.1, with probability at least c,

$$d_{\ell^1}(\mathbf{Pq}, \mathbf{P}S_1) \le \left(\frac{2}{\pi}d\log d\right)d_{\ell^1}(\mathbf{q}, S_1).$$
 (E.1)

We apply Lemmas 3.2 and 3.3 to obtain a probabilistic lower bound on  $d_{\ell^1}(\mathbf{Pq}, \mathbf{P}\mathcal{S}_j)$  for each  $j=2\ldots n$ . As above, let  $\tilde{\mathcal{S}}_j=\mathcal{S}_j\oplus\{\mathbf{q}\}$  denote the direct sum of  $\mathcal{S}_j$  and the query point. Let  $N_j$  denote an  $\varepsilon$ -net for the intersection of  $\tilde{\mathcal{S}}_j$  with the  $\ell^1$  ball, with size at most  $(3/\varepsilon)^{r+1}$ . Standard arguments guarantee the existence of such a net.

Applying Lemma 3.2 to each of the  $N_i$ , we obtain that

$$\|\mathbf{Pw}\|_{1} \geq (1-\alpha)(1-\delta)\frac{2}{\pi}d\log d \tag{E.2}$$

for every  $\mathbf{w} \in N_j$  and every  $j \in \{2, ..., n\}$ , simultaneously, with probability at least

$$1 - (n - 1) \left(\frac{3}{\varepsilon}\right)^{r+1} d^{1-\alpha} \exp\left(-\frac{\delta^2}{2\pi}d^{\alpha}\right). \tag{E.3}$$

At the same time, applying Lemma 3.3 to each  $\tilde{S}_i$ , we obtain that

$$\|\mathbf{P}\mathbf{w}\|_{1} \le t(r+1)\|\mathbf{w}\|_{1}$$
 (E.4)

simultaneously for every  $\mathbf{w} \in \tilde{\mathcal{S}}_j$ , for each  $j \in \{2, \ldots, n\}$ , with probability at least

$$1 - \frac{2d(r+1)(n-1)}{\pi B} - \frac{2d(n-1)}{\pi t} \log \sqrt{1+B^2}.$$
 (E.5)

Here, B > 0 is can be chosen freely to obtain the tightest possible bound on the probability of failure. For notational convenience, write

$$\xi = \frac{t(r+1)\varepsilon}{\frac{2}{\pi}d\log d},\tag{E.6}$$

and notice that on the intersection of the good events introduced above, for every  $\mathbf{h} \in \tilde{\mathcal{S}}_j$  with  $\|\mathbf{h}\|_1 \leq \varepsilon$ ,

$$\|\mathbf{Ph}\|_{1} \le \left(\frac{2}{\pi}d\log d\right)\xi.$$
 (E.7)

Consider an arbitrary  $\mathbf{w} \in \mathcal{S}_i$ . We can write

$$\frac{\mathbf{q} - \mathbf{w}}{\|\mathbf{q} - \mathbf{w}\|_{1}} = \mathbf{z} + \mathbf{h},\tag{E.8}$$

with  $\mathbf{z} \in N_j$ ,  $\mathbf{h} \in \tilde{\mathcal{S}}_j$ , and  $\|\mathbf{h}\|_1 \leq \varepsilon$ . Applying **P** to both sides and using the triangle inequality, we obtain that

$$\|\mathbf{P}\mathbf{q} - \mathbf{P}\mathbf{w}\|_{1} \ge (\|\mathbf{P}\mathbf{z}\|_{1} - \|\mathbf{P}\mathbf{h}\|_{1}) \|\mathbf{q} - \mathbf{w}\|_{1}$$

$$\ge \left(\frac{2}{\pi}d\log d\right) \left((1 - \alpha)(1 - \delta) - \xi\right) \|\mathbf{q} - \mathbf{w}\|_{1}.$$
(E.9)

Hence, on the intersection of the good events introduced above, for each  $j = 2 \dots n$ ,

$$d_{\ell^{1}}(\mathbf{P}\mathbf{q}, \mathbf{P}\mathcal{S}_{j}) \geq \left(\frac{2}{\pi}d\log d\right) \left((1-\alpha)(1-\delta)-\xi\right) d_{\ell^{1}}(\mathbf{q}, \mathcal{S}_{j})$$

$$\geq \left(\frac{2}{\pi}d\log d\right) \left((1-\alpha)(1-\delta)-\xi\right) \eta d_{\ell^{1}}(\mathbf{q}, \mathcal{S}_{1})$$

$$\geq \left((1-\alpha)(1-\delta)-\xi\right) \eta d_{\ell^{1}}(\mathbf{P}\mathbf{q}, \mathbf{P}\mathcal{S}_{1}). \tag{E.10}$$

So, as long as

$$(1-\alpha)(1-\delta) - \xi > 1/\eta,$$
 (E.11)

the algorithm will succeed, except on an event of probability at most

$$\phi \doteq 1 - c + (n - 1) \left(\frac{3}{\varepsilon}\right)^{r+1} d^{1-\alpha} \exp\left(-\frac{\delta^2}{2\pi}d^{\alpha}\right) + \frac{2d(r+1)(n-1)}{\pi B} + \frac{2d(n-1)}{\pi t} \log\sqrt{1 + B^2}.$$
 (E.12)

Our remaining task is to show that with the specified choice of d, (E.11) is satisfied, and the failure probability  $\phi$  in (E.12) is bounded away from one by a constant.

Set  $\zeta = 1 - \frac{1}{\eta} - \alpha$ . By assumption,  $\zeta > 0$ . We will set  $\delta = \zeta/3$ , and ensure that  $\xi \leq \zeta/3$ , which will imply that

$$(1-\alpha)(1-\delta) - \xi \ge 1 - \alpha - 2\zeta/3 > 1/\eta,$$
 (E.13)

ensuring that (E.11) is satisfied. We choose

$$B = \frac{4}{c} \left( \frac{2d\left(r+1\right)\left(n-1\right)}{\pi} \right), \quad t = \frac{4}{c} \left( \frac{2}{\pi} d\left(n-1\right) \right) \cdot 2 \cdot 4 \cdot \log \left[ \max \left( \frac{8}{c\pi}, d, r+1, n-1 \right) \right].$$

These choices ensure that the quantity  $2d(r+1)(n-1)/\pi B$  in (E.12) is at most c/4. Moreover, using that  $B \geq 16/\pi \geq (1+\sqrt{5})/2$  and the crude bound  $\log \sqrt{1+B^2} \leq 2\log B$  for all  $B \geq (1+\sqrt{5})/2$ , we can show that the final term in (E.12) is at most c/4, giving

$$\phi \le 1 - \frac{c}{2} + (n-1)\left(\frac{3}{\varepsilon}\right)^{r+1} d^{1-\alpha} \exp\left(-\frac{\delta^2}{2\pi}d^{\alpha}\right)$$

$$= 1 - \frac{c}{2} + \exp\left(-\frac{\zeta^2}{18\pi}d^{\alpha} + (1-\alpha)\log d + (r+1)\log(3/\varepsilon) + \log(n-1)\right). \quad (E.14)$$

It remains to choose  $\varepsilon$  and bound the exponential term above. We set

$$\varepsilon = \left(\frac{2}{\pi}d\log d\right) \frac{\zeta}{3} \frac{1}{t(r+1)}.$$
 (E.15)

This ensures that  $\xi = \frac{t(r+1)\varepsilon}{(2/\pi)d\log d} \leq \frac{\zeta}{3}$ , as promised. Plugging in for t, we obtain

$$\varepsilon \ge \frac{C_1 c \zeta \log d}{(n-1)(r+1)\log\left[\max(d,r+1,n-1)\right]},\tag{E.16}$$

where  $C_1$  is a numerical constant. Using the assumption that n > r, we can simplify this bound to

$$\varepsilon \ge \frac{C_2 c \zeta}{n^2 \log n},\tag{E.17}$$

with  $C_2$  numerical. The exponential term in (E.12) is then at most

$$\exp\left(-C_3\zeta^2d^\alpha + (1-\alpha)\log d + C_4r\log\left(\frac{n}{c\zeta}\right)\right)$$
 (E.18)

To ensure that this term is bounded by c/4, and hence the probability of failure is bounded away from one by a constant, it suffices to ensure that

$$d \geq C_5 \left( \frac{\log d + r \log \left( \frac{n}{c\zeta} \right) + \log \left( \frac{4}{c} \right)}{\zeta^2} \right)^{1/\alpha}. \tag{E.19}$$

## Appendix F. Proof of Theorem 2.2.

From a high level, our proof proceeds by exploiting the approximate subspace search to solve sparse recovery problem. Invoking some known lower bounds for sparse recovery problem, we arrive at the bound as stated in Theorem 2.2. We first record/show some useful results.

Proposition F.1 (Number of Measurements for Stable Sparse Recovery, Theorem 5.2 [15]). For any constant  $C \geq 1$ , if any distribution  $\mu$  over  $\mathbb{R}^{m \times t}$  and any algorithm  $\mathscr{A}$  obey:  $\forall \mathbf{x} \in \mathbb{R}^t$  and  $\mathbf{A} \sim \mu$ ,  $\hat{\mathbf{x}} = \mathscr{A}(\mathbf{A}\mathbf{x})$  and

$$\|\mathbf{x} - \hat{\mathbf{x}}\|_{1} \le C \min_{\|\mathbf{x}'\|_{0} \le k} \|\mathbf{x} - \mathbf{x}'\|_{1}$$
 (F.1)

with probability at least p > 3/4, we must have  $m \ge C_1 \frac{1}{2+2\log(2C+3)} k \log t/k$  for some numerical constant  $C_1$ .

The dependency of m on the approximation factor C is directly extracted from the proof to Theorem 5.2 in [15].

Proposition F.2 (Approximate Subset Query, Theorem 3.1 [29]). There is a randomized sparse binary matrix  $\mathbf{A}$  with  $O\left(\frac{c}{\varepsilon}k\right)$  rows and recovery algorithm  $\mathscr{A}$ , such that  $\forall \mathbf{x} \in \mathbb{R}^t$  and  $\mathcal{S} \subset [t]$  with  $|\mathcal{S}| = k$ ,  $\mathbf{x}' = \mathscr{A}(\mathbf{A}\mathbf{x}, \mathcal{S}) \in \mathbb{R}^t$  has  $\operatorname{supp}(\mathbf{x}') \subset \mathcal{S}$  and

$$\|\mathbf{x}' - \mathbf{x}_{\mathcal{S}}\|_{1} \le \varepsilon \|\mathbf{x} - \mathbf{x}_{\mathcal{S}}\|_{1} \tag{F.2}$$

with probability at least  $1 - 1/k^c$ . <sup>14</sup>

*Proof.* [of Theorem 2.2]. Consider the following distribution  $\mu$  (on **A**) and algorithm  $\mathscr{A}$  for the k-sparse recovery problem as defined in Proposition F.1.

- $\mu$  is a distribution on  $\mathbf{A} = \begin{bmatrix} \mathbf{A}_C \\ \mathbf{A}_B \end{bmatrix}$ , where  $\mathbf{A}_C$  comprises  $\ell$  blocks of projection matrices,  $\mathbf{A}_C^1, \cdots, \mathbf{A}_C^\ell \in \mathbb{R}^{m \times t}$ , from the same distribution  $\nu$ , stacked vertically,  $\mathbf{A}_B \in \mathbb{R}^{m' \times t}$  is a randomized sparse binary matrix with  $m' = O\left(\frac{c\ell}{\varepsilon}k\right)$  rows from a distribution that verifies Proposition F.2. The distribution  $\nu$  and parameters m,  $\ell$ , c,  $\varepsilon$ , and C are specified below.
- For any  $\mathbf{x} \in \mathbb{R}^t$ ,  $\mathscr{A}$  comprises two steps given  $\mathbf{A}\mathbf{x}$ :
  - 1. Identifying a subset of coordinates of  $\mathbf{x}$  that probably contains large (in magnitude) elements. Suppose we target at detecting the support of the largest k elements of  $\mathbf{x}$ . This is equivalent to identifying the nearest, out of the  $\binom{t}{k}$  k-dimensional canonical subspaces [spanned by any k of the t canonical basis vectors (i.e.,  $\mathbf{e}_1, \dots, \mathbf{e}_t$ )], to  $\mathbf{x}$  in the sense of  $\ell^1$  point-to-subspace distance.

Let  $\nu$  and m be a distribution-projection dimension pair that satisfies the hypothesis of Theorem 2.2 with the parameter tuples  $(k, \binom{t}{k}, \eta_{\min}, \gamma)$ . In particular, this means if the canonical subspaces and  $\mathbf{x}$  obey the gap condition dictated by  $\eta_{\min}$ , given  $\mathbf{A}_C^i \mathbf{x}$ ,  $\forall i \in [\ell]$ , we can identify the k significant supports as desired with probability at least  $\gamma$ . This is not true for all  $\mathbf{x}$  however. Instead, w.l.o.g. assuming the first canonical subspace is the nearest, consider the following "partitioning" of canonical subspaces  $\mathcal{S}_1, \dots, \mathcal{S}_{(\ell)}$ :

$$- \{1\}$$

$$- \mathcal{I} \doteq \left\{ \kappa \in \begin{bmatrix} {t \choose k} \end{bmatrix} \setminus \{1\} : d_{\ell^{1}}(\mathbf{x}, \mathcal{S}_{\kappa}) < \eta_{\min} d_{\ell^{1}}(\mathbf{x}, \mathcal{S}_{1}) \right\}$$

$$- \mathcal{J} \doteq \left\{ \kappa \in \begin{bmatrix} {t \choose k} \end{bmatrix} \setminus \{1\} : d_{\ell^{1}}(\mathbf{x}, \mathcal{S}_{\kappa}) \geq \eta_{\min} d_{\ell^{1}}(\mathbf{x}, \mathcal{S}_{1}) \right\}$$

Then  $\mathcal{I} = \emptyset$  corresponds to cases when distance gap  $\eta_{\min}$  is obeyed, so  $\forall i \in [\ell]$ 

$$\mathbb{P}\left[\underset{\kappa \in \left[\binom{t}{k}\right]}{\arg\min} d_{\ell^{1}}\left(\mathbf{A}_{C}^{i}\mathbf{x}, \mathbf{A}_{C}^{i}\mathcal{S}_{\kappa}\right) \in \left\{1\right\} \cup \mathcal{I}\right] = \mathbb{P}\left[\underset{\kappa \in \left[\binom{t}{k}\right]}{\arg\min} d_{\ell^{1}}\left(\mathbf{A}_{C}^{i}\mathbf{x}, \mathbf{A}_{C}^{i}\mathcal{S}_{\kappa}\right) = 1\right] \geq \gamma.$$
(F.3)

If  $\mathcal{J} = \emptyset$ ,  $\forall i \in [\ell]$ 

$$1 = \mathbb{P}\left[\underset{\kappa \in \left[\binom{t}{k}\right]}{\arg\min} d_{\ell^{1}}\left(\mathbf{A}_{C}^{i}\mathbf{x}, \mathbf{A}_{C}^{i}\mathcal{S}_{\kappa}\right) \in \{1\} \cup \mathcal{I}\right] \geq \gamma.$$
 (F.4)

When  $\mathcal{I} \neq \emptyset$  and  $\mathcal{J} \neq \emptyset$ , we consider in addition a spurious set  $\mathcal{I}'$  with  $|\mathcal{I}'| = |\mathcal{I}|$ ,

<sup>&</sup>lt;sup>14</sup>For any vector  $\mathbf{x}$ ,  $\mathbf{x}_{\Omega}$  is a vector of same length of  $\mathbf{x}$ , with coordinates in  $\Omega^c$  set to 0;  $\mathbf{x}_{\bar{\Omega}}$  is a restriction of  $\mathbf{x}$  to its subvector indexed by  $\Omega$ . Similarly for matrices.

<sup>&</sup>lt;sup>15</sup>The division may not be partitioning in strictly mathematical sense since  $\mathcal{I}$  or  $\mathcal{J}$  may be empty.

which consists of random duplicates of subspaces in  $\mathcal{J}$ . So in this case

$$\mathbb{P}\left[\underset{\kappa \in \left[\binom{t}{k}\right]}{\arg\min} d_{\ell^{1}}\left(\mathbf{A}_{C}^{i}\mathbf{x}, \mathbf{A}_{C}^{i}\mathcal{S}_{\kappa}\right) \in \{1\} \cup \mathcal{I}\right]$$
(F.5)

$$\geq \mathbb{P}\left[\underset{\kappa \in \{1\} \cup \mathcal{J}}{\operatorname{arg \, min}} d_{\ell^{1}}\left(\mathbf{A}_{C}^{i}\mathbf{x}, \mathbf{A}_{C}^{i}\mathcal{S}_{\kappa}\right) = 1\right]$$
(F.6)

$$\geq \mathbb{P}\left[\underset{\kappa \in \{1\} \cup \mathcal{J} \cup \mathcal{I}'}{\operatorname{arg\,min}} d_{\ell^{1}}\left(\mathbf{A}_{C}^{i}\mathbf{x}, \mathbf{A}_{C}^{i}\mathcal{S}_{\kappa}\right) = 1\right] \geq \gamma. \tag{F.7}$$

So in any case  $\mathbf{A}_C^i$ ,  $i \in [\ell]$  is enough to guarantee a constant probability of success  $\gamma$ , to identify one subspace that is within  $\eta_{\min}$  of the best in terms of distance to  $\mathbf{x}$ . Denote the corresponding supports identified by the  $\ell$  independent runs by  $\Omega_i$ ,  $\forall i \in [\ell]$  and  $\Pi \doteq \cup_{i=1}^{\ell} \Omega_i$ , we have

$$\mathbb{P}\left[\exists \mathcal{S} \subset \Pi : |\mathcal{S}| = k, \|\mathbf{x}_{\mathcal{S}^c}\|_1 \le \eta_{\min} \min_{|\mathcal{T}| = k} \|\mathbf{x}_{\mathcal{T}^c}\|_1\right] \ge 1 - (1 - \gamma)^{\ell}. \tag{F.8}$$

We choose

$$\ell = -\log 5/\log (1 - \gamma) \tag{F.9}$$

to make this probability at least 4/5.

2. Estimating the value of  $\mathbf{x}$  on the support from Step 1. We denote  $k' = |\Pi| \le k\ell$ . Given  $\Pi$ , by Proposition F.2, we can obtain an  $\hat{\mathbf{x}}$  with  $\mathbf{A}_B\mathbf{x}$  that obeys:  $\operatorname{supp}(\hat{\mathbf{x}}) \subset \Pi$ , and

$$\|\hat{\mathbf{x}} - \mathbf{x}_{\Pi}\|_{1} \le \varepsilon \|\mathbf{x} - \mathbf{x}_{\Pi}\|_{1} \tag{F.10}$$

with probability at least 15/16, provided

$$k^c \ge 16 \Longrightarrow c \ge \log 16 / \log k.$$
 (F.11)

Putting together above constructions, with probability at least  $4/5 \times 15/16 = 3/4$ ,  $\hat{\mathbf{x}}$  above satisfies

$$\|\hat{\mathbf{x}} - \mathbf{x}\|_{1} = \|\hat{\mathbf{x}} - \mathbf{x}_{\Pi}\|_{1} + \|\mathbf{x}_{\Pi^{c}}\|_{1} \le \varepsilon \|\mathbf{x} - \mathbf{x}_{\Pi}\|_{1} + \|\mathbf{x}_{\Pi^{c}}\|_{1}$$
 (F.12)

$$\leq (1+\varepsilon) \|\mathbf{x}_{\Pi^c}\|_1 \leq (1+\varepsilon) \eta_{\min} \min_{\|\mathbf{x}'\|_0 \leq k} \|\mathbf{x} - \mathbf{x}'\|_1.$$
 (F.13)

Hence this  $(\mu, \mathscr{A})$  pair respects the hypothesis in Proposition F.1 and so **A** must have at least  $C_1 k \log (t/k) / [2 + 2 \log (2(1+\varepsilon) \eta_{\min} + 3)]$  rows for some constant  $C_1$ , or each  $\mathbf{A}_C^i$  must have

$$\frac{1}{\ell} \left[ \frac{C_1 k \log(t/k)}{2 + 2 \log(2(1+\varepsilon)\eta_{\min} + 3)} - C_2 \frac{c\ell k}{\varepsilon} \right]$$

$$= C_1' \frac{1}{2 + 2 \log(2(1+\varepsilon)\eta_{\min} + 3)} \log \frac{1}{1 - \gamma} k \log(t/k) - C_2' \frac{k}{\log k} \frac{1}{\varepsilon}.$$
(F.14)

Sun, Zhang, and Wright 27

rows, for some constants  $C_2$ ,  $C_1'$  and  $C_2'$ . Note that we have  $n=\binom{t}{k}$  subspaces in each subspace search problem, hence by taking  $\varepsilon=1/2$  (corresponding to requiring  $C=1.5\eta_{\min}$  approximation for the k-sparse recovery problem we started with) we have  $d \geq C_3 \frac{1}{\log 3(\eta_{\min}+1)} \log \frac{1}{1-\gamma} \log n - C_4 \frac{k}{\log k}$  for some numerical constants  $C_3$ ,  $C_4$ , or translating to the parameter of Theorem 2.2:

$$d \ge C_3 \frac{1}{\log 3 (\eta_{\min} + 1)} \log \frac{1}{1 - \gamma} \log n - C_4 \frac{r}{\log r}.$$
 (F.15)

On the other hand, consider the  $\binom{D}{r}$  canonical subspaces  $\left\{\mathcal{S}_{1}, \cdots, \mathcal{S}_{\binom{D}{r}}\right\}$  spanned by any r subset of the canonical basis  $\{\mathbf{e}_{1}, \cdots, \mathbf{e}_{D}\}$ . Let  $\mathbf{0} \neq \mathbf{q} \in \mathcal{S}$ , where  $\mathcal{S}$  is another r-dimensional subspace and  $\mathcal{S} \neq \mathcal{S}_{i}, \forall i \in \binom{D}{r}$  and moreover  $\mathbf{q} \notin \mathcal{S}_{i}, \forall i$ . Note that in this case t = 1 and  $\eta = \infty$ . For any projection matrix  $\mathbf{P} \in \mathbb{R}^{d \times D}$ ,  $\mathbf{P}\mathbf{q}$  is either  $\mathbf{0}$  or spans a 1-dimensional subspace.

- To identify the original subspace unambiguously with nontrivial probability (i.e., better than random guess in any case of ties),  $\mathbf{Pq}$  cannot be zero, as  $\forall i$ ,  $\mathbf{PS}_i$  is again a subspace.
- When  $\mathbf{Pq} \neq \mathbf{0}$ , a necessary condition for unambiguous identifiability is  $\mathbf{Pq} \notin \mathbf{PS}_i$ ,  $\forall i$ , or

$$\mathbf{Pq} \neq \mathbf{P}_{\mathcal{S}_i} \mathbf{y}, \forall \mathbf{y} \in \mathbb{R}^r, \forall i \in \begin{bmatrix} D \\ r \end{bmatrix},$$
 (F.16)

where  $\mathbf{P}_{\mathcal{S}_i}$  is the submatrix indexed by the canonical basis vectors associated with the subspace  $\mathcal{S}_i$ . Equivalently,

$$\mathbf{P}_{\mathcal{S}_{i}^{c}}\mathbf{q}_{\mathcal{S}_{i}^{c}} \neq \mathbf{P}_{\mathcal{S}_{i}}\mathbf{y}, \forall \mathbf{y} \in \mathbb{R}^{r}, \forall i \in \begin{bmatrix} D \\ r \end{bmatrix}.$$
 (F.17)

If  $m \leq r$ , then by rank argument,  $\exists i \in {\binom{D}{r}}$ , such that  $\operatorname{span}(\mathbf{P}_{\mathcal{S}_i}) = \operatorname{span}(\mathbf{P})$ , and hence  $\mathbf{P}_{\mathcal{S}_i^c}\mathbf{q}_{\mathcal{S}_i^c} \in \operatorname{span}(\mathbf{P}_{\mathcal{S}_i})$ , or  $\exists \mathbf{y} \in \mathbb{R}^r$ , such that  $\mathbf{P}_{\mathcal{S}_i^c}\mathbf{q}_{\mathcal{S}_i^c} = \mathbf{P}_{\mathcal{S}_i}\mathbf{y}$ , contradicting (F.17). So we must have  $d \geq r$ .

#### **REFERENCES**

- [1] A. AGARWAL, S. NEGAHBAN, AND M. WAINWRIGHT, Fast global convergence of gradient methods for high-dimensional statistical recovery, in Advances in Neural Information Processing Systems, 2011.
- [2] A. Andoni, P. Indyk, R. Krauthgamer, and H.L. Nguyen, Approximate line nearest neighbor in high dimensions, in ACM-SIAM Symposium on Discrete Algorithms, 2009.
- [3] R. Basri, T. Hassner, and L. Zelnik-Manor, Approximate nearest subspace search, IEEE Trans. Pattern Analysis and Machine Intelligence, 33 (2011), pp. 266–278.
- [4] R. Basri and D. Jacobs, Lambertian reflectance and linear subspaces, IEEE Trans. Pattern Analysis and Machine Intelligence, 25 (2003), pp. 218–233.
- [5] A. BECK AND M. TEBOULLE, A fast iterative shrinkage-thresholding algorithm for linear inverse problems, SIAM Journal on Imaging Science, 2 (2009), pp. 183–202.
- [6] V. Blanz and T. Vetter, Face recognition based on fitting a 3D morphable model, IEEE Trans. Pattern Analysis and Machine Intelligence, 25 (2003), pp. 1063–1074.
- [7] S. BOYD AND L. VANDENBERGHE, Convex Optimization, Cambridge University Press, 2004.

- [8] B. Brinkman and M. Charikar, On the impossibility of dimension reduction in  $\ell^1$ , J. ACM, 52 (2005), pp. 766–788.
- [9] E. CANDÉS AND T. TAO, Decoding by linear programming, IEEE Transaction on Information Theory, 51 (2005), pp. 4203–4215.
- [10] E. CANDES AND J. ROMBERG,  $\ell^1$ -magic: Recovery of sparse signals via convex programming, URL: www. acm. caltech. edu/l1magic/downloads/l1magic. pdf, (2005).
- [11] K. L. CLARKSON, P. DRINEAS, M. MAGDON-ISMAIL, M. W. MAHONEY, X. MENG, AND D. P. WOODRUFF, The fast cauchy transform and faster robust linear regression, arXiv preprint arXiv:1207.4684, (2012).
- [12] T. COOTES, G. EDWARDS, AND C. TAYLOR, *Active appearance models*, IEEE Trans. Pattern Analysis and Machine Intelligence, 23 (2001), pp. 681–685.
- [13] A. DASGUPTA, P. DRINEAS, B. HARB, R. KUMAR, AND M.W. MAHONEY, Sampling algorithms and coresets for ℓ<sup>p</sup> regression, in ACM-SIAM Symposium on Discrete Algorithms, SIAM, 2008, pp. 932 – 941
- [14] M. Datar and P. Indyk, Locality-sensitive hashing scheme based on p-stable distributions, in Annual Symposium on Computational Geometry, ACM Press, 2004, pp. 253–262.
- [15] K. Do Ba, P. Indyk, E. Price, and D.P. Woodruff, Lower bounds for sparse recovery, in ACM-SIAM Symposium on Discrete Algorithms.
- [16] D. DONOHO AND C. GRIMES, Image manifolds which are isometric to Euclidean space, Journal of Mathematical Imaging and Vision, 23 (2005), pp. 5–24.
- [17] D. DONOHO AND Y. TSAIG, Fast solution of  $\ell^1$ -norm minimization problems when the solution may be sparse, IEEE Transaction on Information Theory, 54 (2008), pp. 4789–4812.
- [18] B. EFRON, T. HASTIE, I. JOHNSTONE, AND R. TIBSHIRANI, *Least angle regression*, Annals of Statistics, 32 (2004), pp. 407–499.
- [19] L. Elazary and L. Itti, A bayesian model for efficient visual search and recognition, Vision Research, 50 (2010), pp. 1338–1352.
- [20] A. GEORGHIADES, P. BELHUMEUR, AND D. KRIEGMAN, From few to many: Illumination cone models for face recognition under variable lighting and pose, IEEE Trans. Pattern Analysis and Machine Intelligence, 23 (2001), pp. 643–660.
- [21] J.M. GEUSEBROEK, G.J. BURGHOUTS, AND A.W.M. SMEULDERS, The amsterdam library of object images, International Journal of Computer Vision, 61 (2005), pp. 103–112.
- [22] B.V. GNEDENKO AND A.N. KOLMOGOROV, Limit distributions for sums of independent random variables, Addison-Wesley Reading, 1968.
- [23] P. Jain, S. Vijayanarasimhan, and K. Grauman, Hashing hyperplane queries to near points with applications to large-scale active learning, in Advances in Neural Information Processing Systems, 2010
- [24] M. LEDOUX, The Concentration of Measure Phenomenon, AMS, 2001.
- [25] P. Li, T. Hastie, and K Church, Nonlinear estimators and tail bounds for dimension reduction in  $\ell^1$  using cauchy random projections, Journal of Machine Learning Research, 8 (2007), pp. 2497–2532.
- [26] A. MAGEN AND A. ZOUZIAS, Near optimal dimensionality reductions that preserve volumes, in APPROX-RANDOM, 2008, pp. 523–534.
- [27] J. MATTINGLEY AND S. BOYD, CVXGEN: A code generator for embedded convex optimization, Optimization and Engineering, 13 (2012), pp. 1–27.
- [28] H. Murase and S. Nayar, Visual learning and recognition of 3D objects from appearance, International Journal of Computer Vision, 14 (1995), pp. 5–24.
- [29] E. PRICE, Efficient sketches for the set query problem, in ACM-SIAM Symposium on Discrete Algorithms, SIAM, 2011, pp. 41–56.
- [30] S. ROWEIS AND L. SAUL, Nonlinear dimensionality reduction by locally linear embedding, Science, 290 (2000), pp. 2323–2326.
- [31] P. SIMARD, Y. LE CUN, J. DENKER, AND B. VICTORRI, Transformation invariance in pattern recognition - tangent distance and tangent propagation, in Neural Networks: Tricks of the Trade, Springer, 1998, pp. 239–274.
- [32] C. Sohler and D.P. Woodruff, Subspace embeddings for the  $\ell_1$ -norm with applications, in ACM Symposium on the Theory of Computing, 2011.

[33] M. Turk and A. Pentland, *Eigenfaces for recognition*, in IEEE Conference on Computer Vision and Pattern Recognition, 1991.

- [34] V.V. UCHAIKIN, V.V. UCHAĬKIN, AND V.M. ZOLOTAREV, Chance and Stability: Stable Distributions and their applications, vol. 3, Vsp, 1999.
- [35] A. WAGNER, J. WRIGHT, A. GANESH, Z. ZHOU, H. MOBAHI, AND Y. MA, Towards a practical automatic face recognition system: Robust alignment and illumination by sparse representation, IEEE Trans. Pattern Analysis and Machine Intelligence, 34 (2012), pp. 372–386.
- [36] R. WILLIAMS, A new algorithm for optimal 2-constraint satisfaction and its implications, Theoretical Computer Science, 348 (2005), pp. 357–365.
- [37] J. Wright and Y. Ma, Dense error correction via  $\ell^1$ -minimization, IEEE Transaction on Information Theory, 56 (2010), pp. 3540–3560.
- [38] J. Wright, A.Y. Yang, A. Ganesh, S. Sastry, and Y. Ma, Robust face recognition via sparse representation, IEEE Trans. Pattern Analysis and Machine Intelligence, 31 (2009), pp. 210–227.
- [39] A. Yang, A. Ganesh, Y. Ma, and S. Sastry, Fast  $\ell^1$ -minimization algorithms and an application in robust face recognition: A review, in International Conference on Image Processing, 2010.
- [40] ALLEN Y. YANG, ARVIND GANESH, ZIHAN ZHOU, SHANKAR SASTRY, AND YI MA, Fast ℓ<sup>1</sup>-minimization algorithms and application in robust face recognition, preprint, (2010).
- [41] W. Yin, S. Osher, D. Goldfarb, and J. Darbon, Bregman iterative algorithms for l1minimization with applications to compressed sensing, SIAM Journal on Imaging Science, 1, pp. 143–168.
- [42] Y. Zhang, C. Mu, H. Kuo, and J. Wright, Towards guaranteed illumination models for nonconvex objects, in International Conference on Computer Vision, 2013.